MEMORANDUM

TO: Idaho House and Senate Members

FROM: State Controller's Office Administrator, Division of Human Resources Budget & Policy Analysis Supervisor, Legislative Services Administrator, Division of Financial Management

Each year we receive requests from various legislators to provide certain categorical and statistical information regarding the number of state employees. Each of the four agencies stated above maintain reports containing these numbers. However, since each office has different needs, the reports are not always alike in format and content. Also, categories of employee counts can vary.

The attached report provides a comprehensive list of the number of state employees as of January 3, 2020. Since the state employee work force is highly mobile, a report provided on any other date will naturally vary from the figures in this report. Through the advancement of technology, the financial, personnel, and payroll data warehouse Idaho Business Intelligence Solution (IBIS) can provide these same reports on an updated daily basis. Budget analysts from Legislative Services and Division of Financial Management as well as employees in the State Controller's Office and Division of Human Resources have access to these IBIS reports.

For definition purposes of this particular report a <u>State Employee</u> is a person, other than a patient, inmate, or student employed in a state institution, working at an agency of the State of Idaho, or a local health district. This definition includes part-time employees, however, it specifically excludes: independent contractors and employees of such independent contractors; teachers and other employees of local independent school districts; persons affiliated with state agencies or educational institutions who are paid entirely from local or non-appropriated funds and; individuals who, by law, are not required to be paid through the Office of State Controller.

Any questions you may have concerning employee numbers, or the data in this report, should be referred to Joshua Whitworth, Chief of Staff, State Controller's Office, 334-3100.

TABLE OF CONTENTSExhibit Information as of January 3, 2020

- Exhibit A Instructions
- Exhibit A Employee Counts by Agency
- Exhibit B 10 Year State Employee Count
- Exhibit C Elected Officials
- Exhibit D Agency Heads
- Exhibit E Salaries Greater Than or Equal to Governor's Salary
- Exhibit F 10 Year Employee Pay Range
- Exhibit G Summary of Statewide Payroll Costs FY10 FY19

Active Employee Counts

The four agencies responsible for compiling this information have established the following rules to be used in the calculation of active employee totals:

- 1. Elected officials are counted once, regardless of any Board, Commission or other memberships.
- 2. A state employee in multiple positions within ONE state agency will be counted once. Note: If any of the positions are classified, he/she is counted as Classified. Otherwise, he/she is counted as Non-classified.
- 3. The non-classified temporary/part-time column is the count of employees working less than full-time. It includes Legislative attaches, students, part-time faculty, temporaries, etc.
- 4. Full-time Board Members such as Tax Commissioners, Industrial Commissioners, and Public Utility Commissioners are counted as regular non-classified employees.
- 5. Full-time Faculty members are counted as regular non-classified employees.
- 6. The 'TOTAL ACTUAL' represents a total of employees per agency. Note: If an employee works at more than one state agency, he/she would be counted in each agency.
- 7. The 'TOTALS COUNTED ONCE' represents a total of employees per social security number. Note: This total should always be smaller than the above total by the number of employees that work for multiple state agencies.
- 8. The State Controller's Office processes payroll for all state of Idaho employees, however, BSU, ISU, and U of I pay their employees separately. Therefore, university employee counts depend upon how an employee is defined by each university.

			Non	-Classifie	d		C		Totals	
Agency Description	State Org Code	Elected	Board	Regular	Part- time	Total	Regular	Part- Time	Total	Active Emp Count
ACCOUNTANCY, STATE BOARD OF	422	0	6	1	0	7	2	1	3	10
ADMINISTRATION, DEPARTMENT OF	200	0	0	6	4	10	109	0	109	119
AGING, COMMISSION ON	187	0	7	1	1	9	12	0	12	21
AGRICULTURE, DEPARTMENT OF	210	0	20	114	14	148	188	8	196	344
ARTS, IDAHO COMMISSION ON THE	196	0	0	9	0	9	0	0	0	9
ATTORNEY GENERAL, OFFICE OF THE	160	1	0	205	6	212	0	0	0	212
BLIND AND VISUALLY IMPAIRED, COMMISSION FOR THE	189	0	3	1	0	4	37	1	38	42
BOISE STATE UNIVERSITY	512	0	0	2,026	242	2,268	528	25	553	2,821
BRAND INSPECTOR, STATE	331	0	5	5	18	28	30	4	34	62
BUILDING SAFETY, DIVISION OF	450	0	54	6	6	66	134	1	135	201
CAREER-TECHNICAL EDUCATION, DIVISION OF	503	0	0	29	0	29	11	0	11	40
CODE COMMISSION	133	0	4	0	0	4	0	0	0	4
COMMERCE, DEPARTMENT OF	220	0	15	4	0	19	35	0	35	54
CONSERVATION, OFFICE OF SPECIES	195	0	0	12	1	13	0	0	0	13
CONSERVATION, SOIL AND WATER COMMISSION	215	0	4	4	0	8	16	0	16	24
CONTROLLER, OFFICE OF THE STATE	140	1	0	146	5	152	0	0	0	152
CORRECTION, DEPARTMENT OF	230	0	8	22	18	48	1,913	8	1,921	1,969
CORRECTIONAL INDUSTRIES	231	0	0	40	0	40	0	0	0	40
DENTISTRY, BOARD OF	423	0	7	2	1	10	1	1	2	12
DRUG POLICY, OFFICE OF	198	0	0	6	0	6	0	0	0	6
EDUCATION, STATE BOARD OF	501	0	15	26	0	41	4	0	4	45
EDUCATION, STATE DEPARTMENT OF	170	1	0	131	0	132	0	0	0	132
ENDOWMENT FUND INVESTMENT BOARD	322	0	9	2	0	11	2	0	2	13
ENERGY AND MINERAL RESOURCES, OFFICE OF	199	0	0	8	0	8	0	0	0	8
ENGINEERS AND LAND SURVEYORS, PROFESSIONAL BOARD OF	424	0	10	3	0	13	2	0	2	15

		Non-Classified				C		Totals		
Agency Description	State Org Code	Elected	Board	Regular	Part- time	Total	Regular	Part- Time	Total	Active Emp Count
ENVIRONMENTAL QUALITY, DEPARTMENT OF	245	0	7	14	5	26	337	10	347	373
FINANCE, DEPARTMENT OF	250	0	0	1	0	1	58	0	58	59
FINANCIAL MANAGEMENT, DIVISION OF	180	0	0	18	0	18	0	0	0	18
FISH AND GAME, DEPARTMENT OF	260	0	8	6	206	220	536	0	536	756
GOVERNOR, OFFICE OF THE	181	1	0	15	6	22	0	0	0	22
HEALTH AND WELFARE, DEPARTMENT OF	270	0	12	25	189	226	2,700	56	2,756	2,982
HEALTH DISTRICT 1 (PANHANDLE)	951	0	7	5	5	17	91	25	116	133
HEALTH DISTRICT 2 (NORTH CENTRAL)	952	0	6	4	3	13	35	4	39	52
HEALTH DISTRICT 3 (SOUTHWEST)	953	0	7	5	10	22	75	5	80	102
HEALTH DISTRICT 4 (CENTRAL)	954	0	6	5	19	30	96	5	101	131
HEALTH DISTRICT 5 (SOUTH CENTRAL)	955	0	9	3	10	22	65	3	68	90
HEALTH DISTRICT 6 (SOUTHEASTERN)	956	0	8	4	10	22	57	12	69	91
HEALTH DISTRICT 7 (EASTERN)	957	0	8	6	12	26	59	29	88	114
HISPANIC AFFAIRS, IDAHO COMMISSION ON	441	0	0	2	0	2	1	0	1	3
HISTORICAL SOCIETY, IDAHO STATE	522	0	7	3	25	35	46	0	46	81
HOUSE OF REPRESENTATIVES	101	71	0	1	29	101	0	0	0	101
HUMAN RESOURCES, DIVISION OF	194	0	5	2	0	7	13	0	13	20
IDAHO STATE UNIVERSITY	513	0	0	1,171	86	1,257	535	40	575	1,832
INDEPENDENT LIVING COUNCIL	905	0	0	1	0	1	3	0	3	4
INDUSTRIAL COMMISSION	300	0	0	59	0	59	68	2	70	129
INFORMATION TECHNOLOGY SERVICES, OFFICE OF	177	0	0	2	0	2	63	0	63	65
INSURANCE FUND, STATE	186	0	12	248	2	262	0	0	0	262
INSURANCE, DEPARTMENT OF	280	0	0	13	0	13	56	0	56	69
JUDICIAL BRANCH	110	151	5	200	77	433	0	0	0	433
JUVENILE CORRECTIONS, DEPARTMENT OF	285	0	0	9	3	12	391	0	391	403
LABOR, DEPARTMENT OF	240	0	7	12	3	22	461	6	467	489

	Non-Classified					C		Totals		
Agency Description	State Org Code	Elected	Board	Regular	Part- time	Total	Regular	Part- Time	Total	Active Emp Count
LANDS, DEPARTMENT OF	320	0	10	11	40	61	266	33	299	360
LAVA HOT SPRINGS FOUNDATION	341	0	4	1	63	68	14	1	15	83
LEGISLATIVE SERVICES OFFICE	102	0	0	64	5	69	0	0	0	69
LEWIS-CLARK STATE COLLEGE	511	0	0	320	682	1,002	108	7	115	1,117
LIBRARIES, IDAHO COMMISSION FOR	521	0	5	2	0	7	32	2	34	41
LIEUTENANT GOVERNOR, OFFICE OF THE	120	1	0	1	0	2	0	0	0	2
LIQUOR DIVISION, IDAHO STATE	185	0	0	6	170	176	174	60	234	410
LOTTERY COMMISSION, IDAHO STATE	440	0	5	35	4	44	8	0	8	52
MEDICINE, BOARD OF	425	0	31	7	0	38	9	0	9	47
MILITARY DIVISION	190	0	0	366	40	406	0	0	0	406
NURSING, BOARD OF	426	0	7	2	0	9	11	0	11	20
OCCUPATIONAL LICENSES, BUREAU OF	427	0	117	3	2	122	39	0	39	161
OUTFITTERS AND GUIDES LICENSING BOARD	434	0	4	1	6	11	4	0	4	15
PARDONS AND PAROLE, COMMISSION OF	232	0	7	2	0	9	28	0	28	37
PARKS AND RECREATION, DEPARTMENT OF	340	0	11	4	52	67	137	14	151	218
PERFORMANCE EVALUATIONS, OFFICE OF	104	0	0	8	0	8	0	0	0	8
PERSI (PUBLIC EMPLOYEES RETIREMENT SYSTEM OF IDAHO	183	0	3	5	1	9	59	0	59	68
PHARMACY, BOARD OF	421	0	5	3	0	8	12	0	12	20
POLICE, IDAHO STATE	330	0	0	4	18	22	521	3	524	546
PUBLIC TELEVISION	520	0	0	8	29	37	54	6	60	97
PUBLIC UTILITIES COMMISSION	900	0	0	8	0	8	32	1	33	41
RACING, STATE COMMISSION	332	0	2	0	7	9	1	0	1	10
REAL ESTATE COMMISSION, IDAHO	429	0	6	2	0	8	13	0	13	21
SECRETARY OF STATE, IDAHO OFFICE OF THE	130	1	0	28	0	29	0	0	0	29
SENATE, IDAHO	100	35	0	2	26	63	0	0	0	63
STATE APPELLATE PUBLIC DEFENDER'S OFFICE	443	0	0	24	1	25	0	0	0	25

			d		CI	assified		Totals		
Agency Description	State Org Code	Elected	Board	Regular	Part- time	Total	Regular	Part- Time	Total	Active Emp Count
STATE PUBLIC DEFENSE COMMISSION	437	0	0	2	0	2	5	0	5	7
STEM ACTION CENTER	179	0	0	6	0	6	0	0	0	6
TAX APPEALS, BOARD OF	351	0	3	1	0	4	3	0	3	7
TAX COMMISSION, IDAHO STATE	352	0	0	11	25	36	414	3	417	453
TRANSPORTATION, DEPARTMENT OF	290	0	20	19	50	89	1,545	2	1,547	1,636
TREASURER, STATE OFFICE OF THE	150	1	5	24	2	32	0	0	0	32
UNIVERSITY OF IDAHO	514	0	0	2,687	971	3,658	0	0	0	3,658
VETERANS SERVICES	444	0	4	7	16	27	305	11	316	343
VETERINARY MEDICINE, BOARD OF	435	0	11	1	0	12	1	1	2	14
VOCATIONAL REHABILITATION, IDAHO DIVISION OF	523	0	0	89	3	92	49	9	58	150
WATER RESOURCES, DEPARTMENT OF	360	0	9	3	3	15	148	0	148	163
WORKFORCE DEVELOPMENT COUNCIL	178	0	0	1	0	1	4	0	4	5

TOTAL EMPLOYEES	264	550	8,411	3,232	12,457	12,766	399	13,165	25,622
TOTAL MULTI-AGENCY EMPLOYEES	0	15	19	32	66	53	0	53	119
TOTAL EMPLOYEES COUNTED ONCE	264	535	8,392	3,200	12,391	12,713	399	13,112	25,503

Agency Description	Agency Code	2010	2011	2012	2013	2014	2015	2016	2017	2018	2019
ACCOUNTANCY, STATE BOARD OF	422	11	11	10	11	11	11	10	11	11	11
ADMINISTRATION, DEPARTMENT OF	200	151	146	144	142	144	142	135	132	138	115
AGING, COMMISSION ON	187	20	20	19	21	21	22	22	21	21	20
AGRICULTURE, DEPARTMENT OF	210	348	313	316	311	316	313	333	316	325	341
ARTS, IDAHO COMMISSION ON THE	196	10	10	10	10	9	9	10	10	9	9
ATTORNEY GENERAL, OFFICE OF THE	160	194	185	184	183	189	192	199	201	205	211
BLIND AND VISUALLY IMPAIRED, COMMISSION FOR THE	189	47	46	44	47	45	44	43	44	44	42
BOISE STATE UNIVERSITY	512	2,026	2,057	2,189	2,296	2,429	2,407	2,469	2,495	2,598	2,672
BRAND INSPECTOR, STATE	331	60	62	59	58	58	59	60	60	63	64
BUILDING SAFETY, DIVISION OF	450	176	167	153	156	158	162	171	190	200	205
CAREER-TECHNICAL EDUCATION, DIVISION OF	503	36	35	31	34	30	32	35	41	37	38
CODE COMMISSION	133	3	3	3	3	3	3	3	3	4	4
COMMERCE, DEPARTMENT OF	220	61	63	59	52	51	54	54	51	55	57
COMMISSION ON HUMAN RIGHTS (MERGED W/A24	188	20	0	0	0	0	0	0	0	0	0
CONSERVATION, OFFICE OF SPECIES	195	8	13	13	13	14	13	13	13	12	11
CONSERVATION, SOIL AND WATER COMMISSION	215	0	22	20	22	23	20	22	22	26	27
CONTROLLER, OFFICE OF THE STATE	140	95	88	82	87	88	89	90	94	88	89
CORRECTION, DEPARTMENT OF	230	1,572	1,559	1,542	1,579	1,574	1,880	1,965	1,971	1,921	1,911
CORRECTIONAL INDUSTRIES	231	29	36	34	35	31	36	35	32	29	35
DENTISTRY, BOARD OF	423	14	15	15	13	13	14	15	12	13	13
DRUG POLICY, OFFICE OF	198	3	4	2	3	5	6	7	6	6	5
EASTERN IDAHO TECHNICAL COLLEGE	504	305	444	457	461	508	525	537	497	489	0
EDUCATION, STATE BOARD OF	501	33	36	37	35	33	39	40	41	42	45
EDUCATION, STATE DEPARTMENT OF	170	126	128	125	131	136	130	133	134	134	135

Does not include Casual Labor Employees

Agency Description	Agency Code	2010	2011	2012	2013	2014	2015	2016	2017	2018	2019
ENDOWMENT FUND INVESTMENT BOARD	322	11	11	11	12	10	10	9	9	12	10
ENERGY AND MINERAL RESOURCES, OFFICE OF	199	20	18	11	10	8	8	8	8	8	6
ENGINEERS AND LAND SURVEYORS, PROFESSIONAL BOARD OF	424	14	15	10	11	11	12	14	14	14	15
ENVIRONMENTAL QUALITY, DEPARTMENT OF	245	374	355	361	363	354	353	357	365	371	380
FINANCE, DEPARTMENT OF	250	52	54	60	62	63	61	65	66	67	64
FINANCIAL MANAGEMENT, DIVISION OF	180	17	14	14	12	14	15	15	14	15	15
FISH AND GAME, DEPARTMENT OF	260	772	750	753	749	771	769	755	755	738	746
GOVERNOR, OFFICE OF THE	181	21	23	22	20	22	22	22	22	21	21
HEALTH AND WELFARE, DEPARTMENT OF	270	3,173	2,904	2,833	2,876	2,896	2,878	2,909	2,917	2,955	2,941
HEALTH DISTRICT 1 (PANHANDLE)	951	204	139	133	139	135	128	132	138	131	137
HEALTH DISTRICT 2 (NORTH CENTRAL)	952	90	65	61	59	59	60	63	62	55	57
HEALTH DISTRICT 3 (SOUTHWEST)	953	138	111	112	104	100	104	113	115	109	110
HEALTH DISTRICT 4 (CENTRAL)	954	180	176	165	174	164	159	159	144	142	136
HEALTH DISTRICT 5 (SOUTH CENTRAL)	955	145	99	101	101	94	88	95	91	88	88
HEALTH DISTRICT 6 (SOUTHEASTERN)	956	111	109	104	106	103	93	98	92	94	91
HEALTH DISTRICT 7 (EASTERN)	957	126	128	118	125	122	124	125	124	120	119
HISPANIC AFFAIRS, IDAHO COMMISSION ON	441	3	3	3	3	3	3	3	3	3	3
HISTORICAL SOCIETY, IDAHO STATE	522	70	68	67	68	67	65	63	71	72	75
HOUSE OF REPRESENTATIVES	101	115	86	92	92	92	79	77	80	78	81
HUMAN RESOURCES, DIVISION OF	194	16	16	16	14	14	15	14	14	19	17
ID BUR DEAF & BLIND (NON-STATE) 33-3403	502	140	0	0	0	0	0	0	0	0	0
IDAHO STATE UNIVERSITY	513	1,766	1,754	1,773	1,800	1,852	1,922	1,991	1,992	1,781	1,811
INDEPENDENT LIVING COUNCIL	905	24	15	4	4	4	3	3	4	4	4
INDUSTRIAL COMMISSION	300	137	134	132	133	135	135	129	130	134	135

EXHIBIT B PAGE 2

Does not include Casual Labor Employees

Agency Description	Agency Code	2010	2011	2012	2013	2014	2015	2016	2017	2018	2019
INFORMATION TECHNOLOGY SERVICES, OFFICE OF	177	0	0	0	0	0	0	0	0	29	30
INSURANCE FUND, STATE	186	243	229	218	216	219	215	228	235	253	261
INSURANCE, DEPARTMENT OF	280	70	70	69	74	67	71	75	70	72	74
JUDICIAL BRANCH	110	315	324	331	338	536	380	388	401	417	408
JUVENILE CORRECTIONS, DEPARTMENT OF	285	382	387	393	387	394	409	400	404	411	404
LABOR, DEPARTMENT OF	240	729	765	691	727	669	643	585	562	530	485
LANDS, DEPARTMENT OF	320	307	300	318	320	315	363	347	328	346	354
LAVA HOT SPRINGS FOUNDATION	341	48	46	44	48	56	60	56	60	70	75
LEGISLATIVE SERVICES OFFICE	102	74	72	80	75	73	66	68	69	70	72
LEWIS-CLARK STATE COLLEGE	511	1,071	1,092	1,131	1,136	1,036	968	1,023	1,078	1,157	1,143
LIBRARIES, IDAHO COMMISSION FOR	521	45	44	43	41	42	41	41	41	42	43
LIEUTENANT GOVERNOR, OFFICE OF THE	120	4	3	3	4	5	4	4	4	4	3
LIQUOR DIVISION, IDAHO STATE	185	350	367	372	379	364	372	391	377	376	388
LOTTERY COMMISSION, IDAHO STATE	440	54	55	51	54	55	52	51	53	52	54
MEDICINE, BOARD OF	425	42	46	49	45	47	41	43	51	58	49
MILITARY DIVISION	190	243	262	253	267	301	312	315	337	350	379
NURSING, BOARD OF	426	17	18	18	17	19	19	20	21	21	18
OCCUPATIONAL LICENSES, BUREAU OF	427	142	148	152	157	155	154	162	163	187	155
OUTFITTERS AND GUIDES LICENSING BOARD	434	26	17	17	17	16	16	17	15	16	15
PARDONS AND PAROLE, COMMISSION OF	232	0	36	35	37	35	37	37	37	41	43
PARKS AND RECREATION, DEPARTMENT OF	340	229	224	222	225	210	217	213	212	208	210
PERFORMANCE EVALUATIONS, OFFICE OF	104	0	0	0	0	0	9	9	9	9	8
PERSI (PUBLIC EMPLOYEES RETIREMENT SYSTEM OF IDAHO	183	68	66	64	65	64	62	61	64	71	68
PHARMACY, BOARD OF	421	17	16	16	16	17	19	19	20	20	19

EXHIBIT B PAGE 3

Does not include Casual Labor Employees Agency Description Agency Code POLICE. IDAHO STATE PUBLIC TELEVISION PUBLIC UTILITIES COMMISSION RACING, STATE COMMISSION REAL ESTATE COMMISSION, IDAHO SECRETARY OF STATE, IDAHO OFFICE OF THE SENATE, IDAHO STATE APPELLATE PUBLIC DEFENDER'S OFFICE STATE PUBLIC DEFENSE COMMISSION STEM ACTION CENTER TAX APPEALS, BOARD OF TAX COMMISSION, IDAHO STATE TRANSPORTATION, DEPARTMENT OF 1.938 1,878 1,819 1,776 1,733 1,653 1,568 1,551 1.606 1,613 TREASURER, STATE OFFICE OF THE UNIVERSITY OF IDAHO 3,366 3,383 3,667 3,711 3,706 3,663 3,452 3,626 3,730 3,837 VETERANS SERVICES VETERINARY MEDICINE, BOARD OF VOCATIONAL REHABILITATION. IDAHO **DIVISION OF** WATER RESOURCES, DEPARTMENT OF WORKFORCE DEVELOPMENT COUNCIL

	2010	2011	2012	2013	2014	2015	2016	2017	2018	2019
TOTAL EMPLOYEES IN ALL AGENCIES	24,807	24,264	24,497	24,819	25,086	25,132	25,156	25,398	25,620	25,333
TOTAL EMPLOYEES COUNTED ONCE	24,599	24,140	24,383	24,710	24,979	25,033	25,057	25,311	25,535	25,288

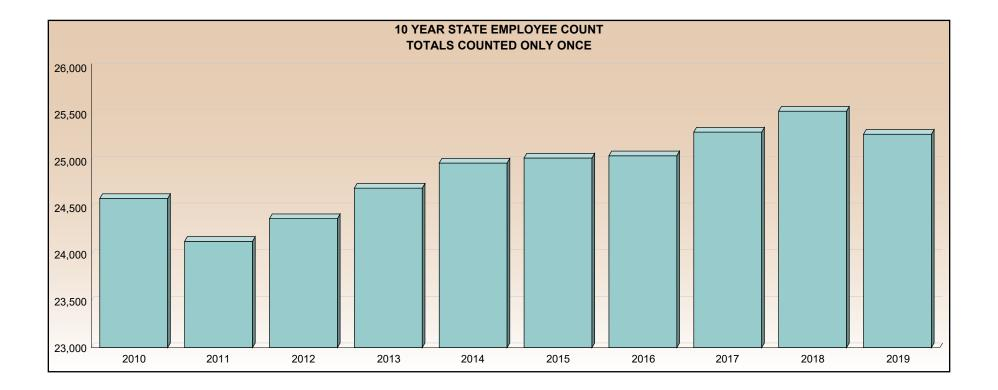


EXHIBIT B PAGE 5

Report shows Appt. Type Combinations equal to NEE, NEJ, NEL, NGE, NGJ, NGL

Agency Code	Agency	Employee Name	Title	Annual Salary
181	GOVERNOR, OFFICE OF THE	LITTLE, BRAD J.	GOVERNOR	138,302.00
120	LIEUTENANT GOVERNOR, OFFICE OF THE	MCGEACHIN, JANICE K.	LIEUTENANT GOVERNOR	48,405.70
130	SECRETARY OF STATE, IDAHO OFFICE OF THE	DENNEY, LAWERENCE E.	SECRETARY OF STATE	117,556.70
140	CONTROLLER, OFFICE OF THE STATE	WOOLF, BRANDON D.	STATE CONTROLLER	117,556.70
160	ATTORNEY GENERAL, OFFICE OF THE	WASDEN, LAWRENCE G.	ATTORNEY GENERAL	134,000.00
150	TREASURER, STATE OFFICE OF THE	ELLSWORTH, JULIE A.	STATE TREASURER	117,556.70
170	EDUCATION, STATE DEPARTMENT OF	YBARRA, SHERRI A.	STATE SUPT OF PUB. I	117,556.70
100	SENATE, IDAHO	AGENBROAD, JEFFREY C.	SENATORS	18,415.00
100	SENATE, IDAHO	ANTHON, KELLY A.	SENATORS	18,415.00
100	SENATE, IDAHO	BAIR, RONALD S.	SENATORS	18,415.00
100	SENATE, IDAHO	BAYER, R M.	SENATORS	18,415.00
100	SENATE, IDAHO	BRACKETT III, NOY E.	SENATORS	18,415.00
100	SENATE, IDAHO	BUCKNER-WEBB, CHERIE .	SENATORS	18,415.00
100	SENATE, IDAHO	BURGOYNE, GRANT T.	SENATORS	18,415.00
100	SENATE, IDAHO	BURTENSHAW, VAN T.	SENATORS	18,415.00
100	SENATE, IDAHO	CHEATHAM, DONALD L.	SENATORS	18,415.00
100	SENATE, IDAHO	CRABTREE, CARL G.	SENATORS	18,415.00
100	SENATE, IDAHO	DEN HARTOG, LORI M.	SENATORS	18,415.00
100	SENATE, IDAHO	GROW, CECIL S.	SENATORS	18,415.00
100	SENATE, IDAHO	GUTHRIE JR, JAMES K.	SENATORS	18,415.00
100	SENATE, IDAHO	HARRIS, MARK R.	SENATORS	18,415.00

Report shows Appt. Type Combinations equal to NEE, NEJ, NEL, NGE, NGJ, NGL

Agency Code	Agency	Employee Name	Title	Annual Salary
100	SENATE, IDAHO	HEIDER, DARRELL L.	SENATORS	18,415.00
100	SENATE, IDAHO	HILL, HAROLD B.	SENATE PRO TEM	23,415.00
100	SENATE, IDAHO	JOHNSON, DANIEL G.	SENATORS	18,415.00
100	SENATE, IDAHO	JORDAN, MARYANNE .	SENATORS	18,415.00
100	SENATE, IDAHO	LAKEY, TODD M.	SENATORS	18,415.00
100	SENATE, IDAHO	LEE, ABBY .	SENATORS	18,415.00
100	SENATE, IDAHO	LENT, DAVID L.	SENATORS	18,415.00
100	SENATE, IDAHO	LODGE, PATRICIA A.	SENATORS	18,415.00
100	SENATE, IDAHO	MARTIN, FRED S.	SENATORS	18,415.00
100	SENATE, IDAHO	MORTIMER, DEAN M.	SENATORS	18,415.00
100	SENATE, IDAHO	NELSON, D A.	SENATORS	18,415.00
100	SENATE, IDAHO	NYE, WALTER M.	SENATORS	18,415.00
100	SENATE, IDAHO	PATRICK, JIM L.	SENATORS	18,415.00
100	SENATE, IDAHO	RICE, JAMES E.	SENATORS	18,415.00
100	SENATE, IDAHO	SOUZA, MARY W.	SENATORS	18,415.00
100	SENATE, IDAHO	STENNETT, MICHELLE R.	SENATORS	20,415.00
100	SENATE, IDAHO	THAYN, STEVEN P.	SENATORS	18,415.00
100	SENATE, IDAHO	VICK, STEVEN J.	SENATORS	18,415.00
100	SENATE, IDAHO	WARD-ENGELKING, JANE M.	SENATORS	18,415.00
100	SENATE, IDAHO	WINDER, CHARLES L.	SENATORS	20,415.00
100	SENATE, IDAHO	WOODWARD, JAMES W.	SENATORS	18,415.00

Report shows Appt. Type Combinations equal to NEE, NEJ, NEL, NGE, NGJ, NGL

Agency Code	Agency	Employee Name	Title	Annual Salary
101	HOUSE OF REPRESENTATIVES	ABERNATHY, CHRISTOPHER G.	REPRESENTATIVES	18,415.00
101	HOUSE OF REPRESENTATIVES	ADDIS, JAMES S.	REPRESENTATIVES	18,415.00
101	HOUSE OF REPRESENTATIVES	AMADOR, PAUL V.	REPRESENTATIVES	18,415.00
101	HOUSE OF REPRESENTATIVES	ANDERSON, NEIL A.	REPRESENTATIVES	18,415.00
101	HOUSE OF REPRESENTATIVES	ANDERST, ROBERT E.	REPRESENTATIVES	18,415.00
101	HOUSE OF REPRESENTATIVES	ANDRUS, KEVIN L.	REPRESENTATIVES	18,415.00
101	HOUSE OF REPRESENTATIVES	ARMSTRONG, RANDALL R.	REPRESENTATIVES	18,415.00
101	HOUSE OF REPRESENTATIVES	BARBIERI, VITO .	REPRESENTATIVES	18,415.00
101	HOUSE OF REPRESENTATIVES	BEDKE, SCOTT C.	SPEAKER OF THE HOUSE	23,415.00
101	HOUSE OF REPRESENTATIVES	BERCH, STEVEN A.	REPRESENTATIVES	18,415.00
101	HOUSE OF REPRESENTATIVES	BLANKSMA, MEGAN C.	REPRESENTATIVES	18,415.00
101	HOUSE OF REPRESENTATIVES	CHANEY, GREGORY D.	REPRESENTATIVES	18,415.00
101	HOUSE OF REPRESENTATIVES	CHEW, SUSAN B.	REPRESENTATIVES	18,415.00
101	HOUSE OF REPRESENTATIVES	CHRISTENSEN, CHAD N.	REPRESENTATIVES	18,415.00
101	HOUSE OF REPRESENTATIVES	CLOW, LANCE W.	REPRESENTATIVES	18,415.00
101	HOUSE OF REPRESENTATIVES	COLLINS, GARY E.	REPRESENTATIVES	18,415.00
101	HOUSE OF REPRESENTATIVES	CRANE, BRENT J.	REPRESENTATIVES	18,415.00
101	HOUSE OF REPRESENTATIVES	DAVIS, MARIANNA E.	REPRESENTATIVES	18,415.00
101	HOUSE OF REPRESENTATIVES	DEMORDAUNT, GAYANN .	REPRESENTATIVES	18,415.00
101	HOUSE OF REPRESENTATIVES	DIXON, SAGE G.	REPRESENTATIVES	18,415.00
101	HOUSE OF REPRESENTATIVES	EHARDT, BARBARA D.	REPRESENTATIVES	18,415.00

Report shows Appt. Type Combinations equal to NEE, NEJ, NEL, NGE, NGJ, NGL

Agency Code	Agency	Employee Name	Title	Annual Salary
101	HOUSE OF REPRESENTATIVES	ELLIS, JACOB D.	REPRESENTATIVES	18,415.00
101	HOUSE OF REPRESENTATIVES	ERPELDING, MATHEW W.	REPRESENTATIVES	20,415.00
101	HOUSE OF REPRESENTATIVES	FURNISS, RODNEY G.	REPRESENTATIVES	18,415.00
101	HOUSE OF REPRESENTATIVES	GANNON, JOHN L.	REPRESENTATIVES	18,415.00
101	HOUSE OF REPRESENTATIVES	GESTRIN, TERRY F.	REPRESENTATIVES	18,415.00
101	HOUSE OF REPRESENTATIVES	GIBBS, MARCUS J.	REPRESENTATIVES	18,415.00
101	HOUSE OF REPRESENTATIVES	GIDDINGS, PRISCILLA S.	REPRESENTATIVES	18,415.00
101	HOUSE OF REPRESENTATIVES	GOESLING, WILLIAM H.	REPRESENTATIVES	18,415.00
101	HOUSE OF REPRESENTATIVES	GREEN, BROOKE J.	REPRESENTATIVES	18,415.00
101	HOUSE OF REPRESENTATIVES	GREEN, JOHN O.	REPRESENTATIVES	18,415.00
101	HOUSE OF REPRESENTATIVES	HARRIS, STEVEN C.	REPRESENTATIVES	18,415.00
101	HOUSE OF REPRESENTATIVES	HOLTZCLAW, JAMES D.	REPRESENTATIVES	18,415.00
101	HOUSE OF REPRESENTATIVES	HORMAN, WENDY S.	REPRESENTATIVES	18,415.00
101	HOUSE OF REPRESENTATIVES	KAUFFMAN, CLARK W.	REPRESENTATIVES	18,415.00
101	HOUSE OF REPRESENTATIVES	KERBY, RYAN D.	REPRESENTATIVES	18,415.00
101	HOUSE OF REPRESENTATIVES	KINGSLEY, MICHAEL L.	REPRESENTATIVES	18,415.00
101	HOUSE OF REPRESENTATIVES	KISKA, MEGAN R.	REPRESENTATIVES	18,415.00
101	HOUSE OF REPRESENTATIVES	LICKLEY, LAURA M.	REPRESENTATIVES	18,415.00
101	HOUSE OF REPRESENTATIVES	MARSHALL, GARY L.	REPRESENTATIVES	18,415.00
101	HOUSE OF REPRESENTATIVES	MASON, ROBERT M.	REPRESENTATIVES	18,415.00
101	HOUSE OF REPRESENTATIVES	MCCROSTIE, JOHN A.	REPRESENTATIVES	18,415.00

Report shows Appt. Type Combinations equal to NEE, NEJ, NEL, NGE, NGJ, NGL

Agency Code	Agency	Employee Name	Title	Annual Salary
101	HOUSE OF REPRESENTATIVES	MCQUEEN, JUDITH L.	REPRESENTATIVES	18,415.00
101	HOUSE OF REPRESENTATIVES	MENDIVE, RONALD J.	REPRESENTATIVES	18,415.00
101	HOUSE OF REPRESENTATIVES	MONKS, JASON A.	REPRESENTATIVES	18,415.00
101	HOUSE OF REPRESENTATIVES	MOON, DOROTHY S.	REPRESENTATIVES	18,415.00
101	HOUSE OF REPRESENTATIVES	MOYLE, MICHAEL E.	REPRESENTATIVES	20,415.00
101	HOUSE OF REPRESENTATIVES	NECOCHEA, LAUREN S.	REPRESENTATIVES	18,415.00
101	HOUSE OF REPRESENTATIVES	NICHOLS, TAMMY .	REPRESENTATIVES	18,415.00
101	HOUSE OF REPRESENTATIVES	PALMER, JOE A.	REPRESENTATIVES	18,415.00
101	HOUSE OF REPRESENTATIVES	RAYBOULD, BRITTNEY .	REPRESENTATIVES	18,415.00
101	HOUSE OF REPRESENTATIVES	RAYMOND, JERALD D.	REPRESENTATIVES	18,415.00
101	HOUSE OF REPRESENTATIVES	RICKS, DOUGLAS T.	REPRESENTATIVES	18,415.00
101	HOUSE OF REPRESENTATIVES	RUBEL-PASCHKE, ILANA S.	REPRESENTATIVES	20,415.00
101	HOUSE OF REPRESENTATIVES	SCOTT, HEATHER N.	REPRESENTATIVES	18,415.00
101	HOUSE OF REPRESENTATIVES	SHEPHERD, PAUL E.	REPRESENTATIVES	18,415.00
101	HOUSE OF REPRESENTATIVES	SMITH, ELAINE E.	REPRESENTATIVES	18,415.00
101	HOUSE OF REPRESENTATIVES	STEVENSON, THYRA K.	REPRESENTATIVES	18,415.00
101	HOUSE OF REPRESENTATIVES	SYME, SCOTT A.	REPRESENTATIVES	18,415.00
101	HOUSE OF REPRESENTATIVES	TOONE, SALLY J.	REPRESENTATIVES	18,415.00
101	HOUSE OF REPRESENTATIVES	TROY, CAROLINE L.	REPRESENTATIVES	18,415.00
101	HOUSE OF REPRESENTATIVES	VANDER WOUDE, JOHN .	REPRESENTATIVES	18,415.00
101	HOUSE OF REPRESENTATIVES	WAGONER, JAROM P.	REPRESENTATIVES	18,415.00

Report shows Appt. Type Combinations equal to NEE, NEJ, NEL, NGE, NGJ, NGL

Agency Code	Agency	Employee Name	Title	Annual Salary
101	HOUSE OF REPRESENTATIVES	WINTROW, MELISSA M.	REPRESENTATIVES	18,415.00
101	HOUSE OF REPRESENTATIVES	WISNIEWSKI, WIESLAW A.	REPRESENTATIVES	18,415.00
101	HOUSE OF REPRESENTATIVES	WOOD III, FREDERICK L.	REPRESENTATIVES	18,415.00
101	HOUSE OF REPRESENTATIVES	WRIGHT HARTGEN, LINDA E.	REPRESENTATIVES	18,415.00
101	HOUSE OF REPRESENTATIVES	YOUNG, JULIANNE .	REPRESENTATIVES	18,415.00
101	HOUSE OF REPRESENTATIVES	YOUNGBLOOD, RICK D.	REPRESENTATIVES	18,415.00
101	HOUSE OF REPRESENTATIVES	ZITO, CHRISTY M.	REPRESENTATIVES	18,415.00
101	HOUSE OF REPRESENTATIVES	ZOLLINGER, BRYAN N.	REPRESENTATIVES	18,415.00
110	JUDICIAL BRANCH	BURDICK, ROGER .	CHIEF JUSTICE	158,200.00
110	JUDICIAL BRANCH	BEVAN, G R.	JUSTICE	155,200.00
110	JUDICIAL BRANCH	BRODY, ROBYN M.	JUSTICE	155,200.00
110	JUDICIAL BRANCH	MOELLER, GREGORY W.	JUSTICE	155,200.00
110	JUDICIAL BRANCH	STEGNER, JOHN R.	JUSTICE	155,200.00
110	JUDICIAL BRANCH	GRATTON, DAVID W.	COURT OF APPEALS JUD	148,200.00
110	JUDICIAL BRANCH	BRAILSFORD, AMANDA K.	COURT OF APPEALS JUD	145,200.00
110	JUDICIAL BRANCH	HUSKEY, MOLLY J.	COURT OF APPEALS JUD	145,200.00
110	JUDICIAL BRANCH	LORELLO, JESSICA M.	COURT OF APPEALS JUD	145,200.00
110	JUDICIAL BRANCH	CHRISTENSEN, RICHARD S.	ADMINISTRATIVE JUDGE	142,200.00
110	JUDICIAL BRANCH	GASKILL, JAY P.	ADMINISTRATIVE JUDGE	142,200.00
110	JUDICIAL BRANCH	MOODY, MELISSA N.	ADMINISTRATIVE JUDGE	142,200.00
110	JUDICIAL BRANCH	NAFTZ, ROBERT C.	ADMINISTRATIVE JUDGE	142,200.00

Report shows Appt. Type Combinations equal to NEE, NEJ, NEL, NGE, NGJ, NGL

Agency Code	Agency	Employee Name	Title	Annual Salary
110	JUDICIAL BRANCH	TINGEY, JOEL E.	ADMINISTRATIVE JUDGE	142,200.00
110	JUDICIAL BRANCH	WIEBE, S E.	ADMINISTRATIVE JUDGE	142,200.00
110	JUDICIAL BRANCH	WILDMAN, ERIC J.	ADMINISTRATIVE JUDGE	142,200.00
110	JUDICIAL BRANCH	BAIL, DEBORAH A.	DISTRICT JUDGE	139,200.00
110	JUDICIAL BRANCH	BARTON, PETER G.	DISTRICT JUDGE	139,200.00
110	JUDICIAL BRANCH	BASKIN, NANCY A.	DISTRICT JUDGE	139,200.00
110	JUDICIAL BRANCH	BOYCE, STEVEN W.	DISTRICT JUDGE	139,200.00
110	JUDICIAL BRANCH	BRODY, JONATHAN P.	DISTRICT JUDGE	139,200.00
110	JUDICIAL BRANCH	BROWN, MITCHELL W.	DISTRICT JUDGE	139,200.00
110	JUDICIAL BRANCH	BRUDIE, JEFF M.	DISTRICT JUDGE	139,200.00
110	JUDICIAL BRANCH	BUCHANAN, BARBARA A.	DISTRICT JUDGE	139,200.00
110	JUDICIAL BRANCH	CARNAROLI, RUDOLPH E.	DISTRICT JUDGE	139,200.00
110	JUDICIAL BRANCH	CAWTHON, JAMES S.	DISTRICT JUDGE	139,200.00
110	JUDICIAL BRANCH	CLUFF, BENJAMIN J.	DISTRICT JUDGE	139,200.00
110	JUDICIAL BRANCH	COURTNEY, ANDREA L.	DISTRICT JUDGE	139,200.00
110	JUDICIAL BRANCH	DUNN, STEPHEN S.	DISTRICT JUDGE	139,200.00
110	JUDICIAL BRANCH	EMORY, ROSEMARY A.	DISTRICT JUDGE	139,200.00
110	JUDICIAL BRANCH	FITZMAURICE, GREGORY .	DISTRICT JUDGE	139,200.00
110	JUDICIAL BRANCH	HARRIS, ROGER B.	DISTRICT JUDGE	139,200.00
110	JUDICIAL BRANCH	HAYNES, LANSING L.	DISTRICT JUDGE	139,200.00
110	JUDICIAL BRANCH	HIPPLER, S J.	DISTRICT JUDGE	139,200.00

Report shows Appt. Type Combinations equal to NEE, NEJ, NEL, NGE, NGJ, NGL

Agency Code	Agency	Employee Name	Title	Annual Salary
110	JUDICIAL BRANCH	HOAGLAND, S A.	DISTRICT JUDGE	139,200.00
110	JUDICIAL BRANCH	JUDGE, JOHN C.	DISTRICT JUDGE	139,200.00
110	JUDICIAL BRANCH	MEDEMA, JONATHAN M.	DISTRICT JUDGE	139,200.00
110	JUDICIAL BRANCH	MEYER, CYNTHIA K.	DISTRICT JUDGE	139,200.00
110	JUDICIAL BRANCH	MILLER, PATRICK J.	DISTRICT JUDGE	139,200.00
110	JUDICIAL BRANCH	MITCHELL, J T.	DISTRICT JUDGE	139,200.00
110	JUDICIAL BRANCH	NORTON, LYNN G.	DISTRICT JUDGE	139,200.00
110	JUDICIAL BRANCH	NYE, CHRISTOPHER S.	DISTRICT JUDGE	139,200.00
110	JUDICIAL BRANCH	PETTY, GENE A.	DISTRICT JUDGE	139,200.00
110	JUDICIAL BRANCH	PICKETT, BRUCE L.	DISTRICT JUDGE	139,200.00
110	JUDICIAL BRANCH	REARDON, M J.	DISTRICT JUDGE	139,200.00
110	JUDICIAL BRANCH	SCOTT, JASON D.	DISTRICT JUDGE	139,200.00
110	JUDICIAL BRANCH	SIMPSON, DARREN B.	DISTRICT JUDGE	139,200.00
110	JUDICIAL BRANCH	SOUTHWORTH, GEORGE A.	DISTRICT JUDGE	139,200.00
110	JUDICIAL BRANCH	THOMPSON, STEVAN H.	DISTRICT JUDGE	139,200.00
110	JUDICIAL BRANCH	TRIBE, MICHAEL P.	DISTRICT JUDGE	139,200.00
110	JUDICIAL BRANCH	VANDERVELDE, DAVIS F.	DISTRICT JUDGE	139,200.00
110	JUDICIAL BRANCH	WATKINS JR, DANE H.	DISTRICT JUDGE	139,200.00
110	JUDICIAL BRANCH	WAYMAN, SCOTT .	DISTRICT JUDGE	139,200.00
110	JUDICIAL BRANCH	WHITNEY, THOMAS W.	DISTRICT JUDGE	139,200.00
110	JUDICIAL BRANCH	WILLIAMSON, NED C.	DISTRICT JUDGE	139,200.00

Report shows Appt. Type Combinations equal to NEE, NEJ, NEL, NGE, NGJ, NGL

Agency Code	Agency	Employee Name	Title	Annual Salary
110	JUDICIAL BRANCH	ALIDJANI, FAFA .	MAGISTRATE JUDGE	127,200.00
110	JUDICIAL BRANCH	AXLINE, SCOTT E.	MAGISTRATE JUDGE	127,200.00
110	JUDICIAL BRANCH	BAILEY, RANSOM J.	MAGISTRATE JUDGE	127,200.00
110	JUDICIAL BRANCH	BARRETT JR, JAMES H.	MAGISTRATE JUDGE	127,200.00
110	JUDICIAL BRANCH	BERECZ, LAMONT C.	MAGISTRATE JUDGE	127,200.00
110	JUDICIAL BRANCH	BEVER, MATTHEW R.	MAGISTRATE JUDGE	127,200.00
110	JUDICIAL BRANCH	BIETER, CHRISTOPHER M.	MAGISTRATE JUDGE	127,200.00
110	JUDICIAL BRANCH	BOLLAR, RICK L.	MAGISTRATE JUDGE	127,200.00
110	JUDICIAL BRANCH	BROWNSON MCDEVITT, ANNIE O.	MAGISTRATE JUDGE	127,200.00
110	JUDICIAL BRANCH	BURROWS, DARTANYON G.	MAGISTRATE JUDGE	127,200.00
110	JUDICIAL BRANCH	CALDWELL, ROBERT J.	MAGISTRATE JUDGE	127,200.00
110	JUDICIAL BRANCH	CAMPBELL, C H.	MAGISTRATE JUDGE	127,200.00
110	JUDICIAL BRANCH	CANNON, BLAINE P.	MAGISTRATE JUDGE	127,200.00
110	JUDICIAL BRANCH	CLARK, SUSAN M.	MAGISTRATE JUDGE	127,200.00
110	JUDICIAL BRANCH	CLARK, THOMAS W.	MAGISTRATE JUDGE	127,200.00
110	JUDICIAL BRANCH	COCKERILLE, ROGER E.	MAGISTRATE JUDGE	127,200.00
110	JUDICIAL BRANCH	COLSON, CLEVE B.	MAGISTRATE JUDGE	127,200.00
110	JUDICIAL BRANCH	COMBO, JAMES F.	MAGISTRATE JUDGE	127,200.00
110	JUDICIAL BRANCH	CROWLEY, ROBERT L.	MAGISTRATE JUDGE	127,200.00
110	JUDICIAL BRANCH	DALE, KIRA L.	MAGISTRATE JUDGE	127,200.00
110	JUDICIAL BRANCH	DARRINGTON, TIMOTHY S.	MAGISTRATE JUDGE	127,200.00

Report shows Appt. Type Combinations equal to NEE, NEJ, NEL, NGE, NGJ, NGL

Agency Code	Agency	Employee Name	Title	Annual Salary
110	JUDICIAL BRANCH	DENNERT, WILEY R.	MAGISTRATE JUDGE	127,200.00
110	JUDICIAL BRANCH	DEPEW, STACEY .	MAGISTRATE JUDGE	127,200.00
110	JUDICIAL BRANCH	DOLAN, DANIEL M.	MAGISTRATE JUDGE	127,200.00
110	JUDICIAL BRANCH	DUGGAN, BARBARA A.	MAGISTRATE JUDGE	127,200.00
110	JUDICIAL BRANCH	EAMES, DAVID B.	MAGISTRATE JUDGE	127,200.00
110	JUDICIAL BRANCH	ECKHART, ANNA M.	MAGISTRATE JUDGE	127,200.00
110	JUDICIAL BRANCH	EDDINS, FAREN Z.	MAGISTRATE JUDGE	127,200.00
110	JUDICIAL BRANCH	ELLIS, ANDREW N.	MAGISTRATE JUDGE	127,200.00
110	JUDICIAL BRANCH	EPIS, DAVID C.	MAGISTRATE JUDGE	127,200.00
110	JUDICIAL BRANCH	EVANS, MICHELLE M.	MAGISTRATE JUDGE	127,200.00
110	JUDICIAL BRANCH	FLEMING, THEODORE J.	MAGISTRATE JUDGE	127,200.00
110	JUDICIAL BRANCH	FORTIER, LAURIE A.	MAGISTRATE JUDGE	127,200.00
110	JUDICIAL BRANCH	GARBETT, R T.	MAGISTRATE JUDGE	127,200.00
110	JUDICIAL BRANCH	GARDNER, STEVEN A.	MAGISTRATE JUDGE	127,200.00
110	JUDICIAL BRANCH	GARDUNIA, THERESA .	MAGISTRATE JUDGE	127,200.00
110	JUDICIAL BRANCH	GAUCHAY, KENT W.	MAGISTRATE JUDGE	127,200.00
110	JUDICIAL BRANCH	HAEMMERLE, JENNIFER L.	MAGISTRATE JUDGE	127,200.00
110	JUDICIAL BRANCH	HANSEN, SCOTT H.	MAGISTRATE JUDGE	127,200.00
110	JUDICIAL BRANCH	HARDEN, TERA A.	MAGISTRATE JUDGE	127,200.00
110	JUDICIAL BRANCH	HARMER, BENJAMIN D.	MAGISTRATE JUDGE	127,200.00
110	JUDICIAL BRANCH	HAWLEY, JOHN T.	MAGISTRATE JUDGE	127,200.00

Report shows Appt. Type Combinations equal to NEE, NEJ, NEL, NGE, NGJ, NGL

Agency Code	Agency	Employee Name	Title	Annual Salary
110	JUDICIAL BRANCH	HODGES, MICK D.	MAGISTRATE JUDGE	127,200.00
110	JUDICIAL BRANCH	HOOSTE, DAVID A.	MAGISTRATE JUDGE	127,200.00
110	JUDICIAL BRANCH	HUNN, ERIC S.	MAGISTRATE JUDGE	127,200.00
110	JUDICIAL BRANCH	HUNT, DAVID M.	MAGISTRATE JUDGE	127,200.00
110	JUDICIAL BRANCH	INGRAM, MARK A.	MAGISTRATE JUDGE	127,200.00
110	JUDICIAL BRANCH	JACKSON, ROBERT L.	MAGISTRATE JUDGE	127,200.00
110	JUDICIAL BRANCH	JUDD, DAVID H.	MAGISTRATE JUDGE	127,200.00
110	JUDICIAL BRANCH	JULIAN, JUSTIN W.	MAGISTRATE JUDGE	127,200.00
110	JUDICIAL BRANCH	JURRIES, JILL S.	MAGISTRATE JUDGE	127,200.00
110	JUDICIAL BRANCH	KERSHAW, THOMAS D.	MAGISTRATE JUDGE	127,200.00
110	JUDICIAL BRANCH	KIBODEAUX, JOANNE M.	MAGISTRATE JUDGE	127,200.00
110	JUDICIAL BRANCH	KIMBALL, ADAM C.	MAGISTRATE JUDGE	127,200.00
110	JUDICIAL BRANCH	KRESS, DAVID R.	MAGISTRATE JUDGE	127,200.00
110	JUDICIAL BRANCH	LAGGIS, PAUL S.	MAGISTRATE JUDGE	127,200.00
110	JUDICIAL BRANCH	LEE, BRIAN D.	MAGISTRATE JUDGE	127,200.00
110	JUDICIAL BRANCH	LEE, JEROLD W.	MAGISTRATE JUDGE	127,200.00
110	JUDICIAL BRANCH	LOJEK, MICHAEL W.	MAGISTRATE JUDGE	127,200.00
110	JUDICIAL BRANCH	LOTHSPEICH, JOHN B.	MAGISTRATE JUDGE	127,200.00
110	JUDICIAL BRANCH	MACGREGOR IRBY, M C.	MAGISTRATE JUDGE	127,200.00
110	JUDICIAL BRANCH	MALLARD, MICHELLE F.	MAGISTRATE JUDGE	127,200.00
110	JUDICIAL BRANCH	MANWEILER, DAVID .	MAGISTRATE JUDGE	127,200.00

Report shows Appt. Type Combinations equal to NEE, NEJ, NEL, NGE, NGJ, NGL

Agency Code	Agency	Employee Name	Title	Annual Salary
110	JUDICIAL BRANCH	MARSHALL, MEGAN E.	MAGISTRATE JUDGE	127,200.00
110	JUDICIAL BRANCH	MCHENRY, LYNNETTE L.	MAGISTRATE JUDGE	127,200.00
110	JUDICIAL BRANCH	MEIENHOFER, JOHN .	MAGISTRATE JUDGE	127,200.00
110	JUDICIAL BRANCH	MEULENBERG, LORI T.	MAGISTRATE JUDGE	127,200.00
110	JUDICIAL BRANCH	MURRAY, BRYAN K.	MAGISTRATE JUDGE	127,200.00
110	JUDICIAL BRANCH	OLDS, VICTORIA A.	MAGISTRATE JUDGE	127,200.00
110	JUDICIAL BRANCH	ONANUBOSI, DAYO O.	MAGISTRATE JUDGE	127,200.00
110	JUDICIAL BRANCH	ORR, DEBRA A.	MAGISTRATE JUDGE	127,200.00
110	JUDICIAL BRANCH	OTHS, MICHAEL J.	MAGISTRATE JUDGE	127,200.00
110	JUDICIAL BRANCH	PAYNE, DOUGLAS P.	MAGISTRATE JUDGE	127,200.00
110	JUDICIAL BRANCH	PAYNE, JEFF P.	MAGISTRATE JUDGE	127,200.00
110	JUDICIAL BRANCH	PETERSON, CLARK A.	MAGISTRATE JUDGE	127,200.00
110	JUDICIAL BRANCH	RAMALINGAM, SUNIL .	MAGISTRATE JUDGE	127,200.00
110	JUDICIAL BRANCH	RAMMELL, MARK S.	MAGISTRATE JUDGE	127,200.00
110	JUDICIAL BRANCH	RIDDOCH, L M.	MAGISTRATE JUDGE	127,200.00
110	JUDICIAL BRANCH	ROBINSON, CASEY U.	MAGISTRATE JUDGE	127,200.00
110	JUDICIAL BRANCH	SAVAGE, R L.	MAGISTRATE JUDGE	127,200.00
110	JUDICIAL BRANCH	SCHILLER, JAMES A.	MAGISTRATE JUDGE	127,200.00
110	JUDICIAL BRANCH	SEUBERT, KARIN R.	MAGISTRATE JUDGE	127,200.00
110	JUDICIAL BRANCH	SMITH, TYLER D.	MAGISTRATE JUDGE	127,200.00
110	JUDICIAL BRANCH	STECKEL, DANIEL L.	MAGISTRATE JUDGE	127,200.00

Report shows Appt. Type Combinations equal to NEE, NEJ, NEL, NGE, NGJ, NGL

Agency Code	Agency	Employee Name	Title	Annual Salary
110	JUDICIAL BRANCH	STOW, JAMES D.	MAGISTRATE JUDGE	127,200.00
110	JUDICIAL BRANCH	SULLIVAN, THOMAS A.	MAGISTRATE JUDGE	127,200.00
110	JUDICIAL BRANCH	THOMPSON, AARON N.	MAGISTRATE JUDGE	127,200.00
110	JUDICIAL BRANCH	THOMSEN, S A.	MAGISTRATE JUDGE	127,200.00
110	JUDICIAL BRANCH	TOLLEFSON, THEODORE S.	MAGISTRATE JUDGE	127,200.00
110	JUDICIAL BRANCH	TUCKER, COURTNIE R.	MAGISTRATE JUDGE	127,200.00
110	JUDICIAL BRANCH	VAN VALIN, TIMOTHY L.	MAGISTRATE JUDGE	127,200.00
110	JUDICIAL BRANCH	WALKER, DIANE M.	MAGISTRATE JUDGE	127,200.00
110	JUDICIAL BRANCH	WALKER, JASON D.	MAGISTRATE JUDGE	127,200.00
110	JUDICIAL BRANCH	WALSH, MAYLI A.	MAGISTRATE JUDGE	127,200.00
110	JUDICIAL BRANCH	WATKINS, THOMAS P.	MAGISTRATE JUDGE	127,200.00
110	JUDICIAL BRANCH	WOOLF, ANDREW R.	MAGISTRATE JUDGE	127,200.00
Total Count o	f Elected Officials	264		

EXHIBIT D PAGE 1

Agency	Agency Code	Employee Name	Title	Annual Salary
ACCOUNTANCY, STATE BOARD OF	422	ABSEC, KENT A.	EXECUTIVE DIRECTOR	\$80,745.60
ADMINISTRATION, DEPARTMENT OF	200	MOONEY, BRYAN P.	DIRECTOR- DEPT OF AD	\$123,614.40
AGING, COMMISSION ON	187	TAYLOR, JUDY B.	DIRECTOR	\$99,548.80
AGRICULTURE, DEPARTMENT OF	210	GOULD, CECELIA R.	DIRECTOR- DEPT OF AG	\$149,385.60
ARTS, IDAHO COMMISSION ON THE	196	FAISON, MICHAEL B.	EXECUTIVE DIRECTOR	\$87,630.40
ATTORNEY GENERAL, OFFICE OF THE	160	WASDEN, LAWRENCE G.	ATTORNEY GENERAL	\$134,000.00
BLIND AND VISUALLY IMPAIRED, COMMISSION FOR THE	189	CUNNINGHAM, ELIZABETH J.	ADMINISTRATOR	\$99,590.40
BOISE STATE UNIVERSITY	512	TROMP, MARLENE .	PRESIDENT	\$425,006.40
BRAND INSPECTOR, STATE	331	BURLILE, CODY D.	STATE BRAND INSPECTO	\$69,264.00
BUILDING SAFETY, DIVISION OF	450	JENSEN, CHRIS L.	ADMINISTRATOR	\$109,616.00
CAREER-TECHNICAL EDUCATION, DIVISION OF	503	JOHNSON, DWIGHT A.	STATE ADMIN-VO-ED	\$123,510.40
CAREER-TECHNICAL EDUCATION, DIVISION OF	503	LONG, CLAY B.	STATE ADMIN-VO-ED	\$125,008.00
COMMERCE, DEPARTMENT OF	220	KEALEY, THOMAS F.	DIRECTOR	\$139,068.80
CONSERVATION, OFFICE OF SPECIES	195	PUGRUD, SCOTT N.	ADMINISTRATOR-SPECIE	\$97,864.00
CONSERVATION, SOIL AND WATER COMMISSION	215	MURRISON, TERI A.	ADM OFFICER-SOIL CON	\$91,312.00
CONTROLLER, OFFICE OF THE STATE	140	WOOLF, BRANDON D.	STATE CONTROLLER	\$117,556.70
CORRECTION, DEPARTMENT OF	230	TEWALT, JOSH D.	DIRECTOR-CORRECTION	\$160,014.40
CORRECTIONAL INDUSTRIES	231	MICKELSON, KEVIN .	CI DIVISION CHIEF	\$90,625.60
DENTISTRY, BOARD OF	423	MILLER, SUSAN D.	EXECUTIVE DIRECTOR	\$89,710.40

** Daily Rate - Board Member

EXHIBIT D PAGE 2

Agency	Agency Code	Employee Name	Title	Annual Salary
DRUG POLICY, OFFICE OF	198	SLOVIACZEK-SMYSER, MELINDA L.	DIRECTOR OFF OF DRUG	\$96,824.00
EDUCATION, STATE BOARD OF	501	FREEMAN, MATTHEW J.	EXECUTIVE DIRECTOR	\$159,265.60
EDUCATION, STATE DEPARTMENT OF	170	YBARRA, SHERRI A.	STATE SUPT OF PUB. I	\$117,556.70
ENDOWMENT FUND INVESTMENT BOARD	322	ANTON, CHRISTIAN J.	INVESTMENT MANAGER	\$189,571.20
ENERGY AND MINERAL RESOURCES, OFFICE OF	199	CHATBURN, JOHN W.	ADMINISTRATOR	\$102,336.00
ENGINEERS AND LAND SURVEYORS, PROFESSIONAL BOARD OF	424	SIMILA, KEITH A.	SECRETARY OF THE BOA	\$108,097.60
ENVIRONMENTAL QUALITY, DEPARTMENT OF	245	TIPPETS, JOHN H.	DIRECTOR, DEQ	\$134,867.20
FINANCE, DEPARTMENT OF	250	HUGHES, MARY E.	ACTING DIRECTOR	\$125,257.60
FINANCIAL MANAGEMENT, DIVISION OF	180	ADAMS, ALEX J.	ADMINISTRATOR-DFM	\$144,185.60
FISH AND GAME, DEPARTMENT OF	260	SCHRIEVER, EDWARD B.	DIRECTOR	\$148,054.40
GOVERNOR, OFFICE OF THE	181	LITTLE, BRAD J.	GOVERNOR	\$138,302.00
HEALTH AND WELFARE, DEPARTMENT OF	270	JEPPESEN, DAVID J.	DIRECTOR	\$185,411.20
HEALTH DISTRICT 1 (PANHANDLE)	951	BLODGETT-WHALEN, LORA M.	DIRECTOR DIST HEALTH	\$114,192.00
HEALTH DISTRICT 2 (NORTH CENTRAL)	952	MOEHRLE, CAROL M.	DIRECTOR DIST HEALTH	\$115,481.60
HEALTH DISTRICT 3 (SOUTHWEST)	953	ZOGG, NIKOLE A.	DIRECTOR DIST HEALTH	\$107,120.00
HEALTH DISTRICT 4 (CENTRAL)	954	DUKE, RUSSELL A.	DIRECTOR DIST HEALTH	\$146,868.80
HEALTH DISTRICT 5 (SOUTH CENTRAL)	955	BOWYER, MELODY L.	DIRECTOR DIST HEALTH	\$102,294.40
HEALTH DISTRICT 6 (SOUTHEASTERN)	956	MANN, MAGGIE A.	DIRECTOR DIST HEALTH	\$115,190.40
HEALTH DISTRICT 7 (EASTERN)	957	RACKOW, GERI L.	DIRECTOR DIST HEALTH	\$107,369.60

** Daily Rate - Board Member

EXHIBIT D PAGE 3

Agency	Agency Code	Employee Name	Title	Annual Salary
HISPANIC AFFAIRS, IDAHO COMMISSION ON	441	GONZALEZ, MARGIE A.	EXEC DIRECTOR	\$55,889.60
HISTORICAL SOCIETY, IDAHO STATE	522	GALLIMORE, JANET L.	DIR-HISTORICAL SOCIE	\$102,523.20
HOUSE OF REPRESENTATIVES	101	BEDKE, SCOTT C.	SPEAKER OF THE HOUSE	\$23,415.00
HUMAN RESOURCES, DIVISION OF	194	BUXTON, SUSAN E.	ADMINISTRATOR	\$133,889.60
IDAHO STATE UNIVERSITY	513	SATTERLEE, KEVIN D.	PRESIDENT	\$400,000.00
INDEPENDENT LIVING COUNCIL	905	LEVITON, MARIE E.	EXEC DIRECTOR, SILC	\$69,784.00
INDUSTRIAL COMMISSION	300	HARROLD, MELINDA M.	DIRECTOR	\$104,353.60
INFORMATION TECHNOLOGY SERVICES, OFFICE OF	177	WEAK, JEFFERY A.	ADMINISTRATOR - ITS	\$122,012.80
INSURANCE FUND, STATE	186	FERGUSON, RICHARD D.	EXECUTIVE	\$250,016.00
INSURANCE, DEPARTMENT OF	280	CAMERON, DEAN L.	DIRECTOR OF INSURANC	\$123,489.60
JUDICIAL BRANCH	110	THOMAS, SARA B.	ADMINISTRATIVE DIREC	\$148,200.00
JUVENILE CORRECTIONS, DEPARTMENT OF	285	PROW, MONTY L.	DIRECTOR, DJC	\$113,568.00
LABOR, DEPARTMENT OF	240	REVIER, JANI L.	DIRECTOR, LABOR	\$148,220.80
LANDS, DEPARTMENT OF	320	MILLER, DUSTIN T.	DIRECTOR	\$139,068.80
LAVA HOT SPRINGS FOUNDATION	341	MORRISON, DEVANEE D.	EXECUTIVE DIRECTOR	\$76,460.80
LEGISLATIVE SERVICES OFFICE	102	MILSTEAD, ERIC B.	DIRECTOR	\$150,446.40
LEWIS-CLARK STATE COLLEGE	511	PEMBERTON, CYNTHIA L.	PRESIDENT	\$240,000.00
LIBRARIES, IDAHO COMMISSION FOR	521	BAILEY-WHITE, STEPHANIE .	STATE LIBRARIAN	\$93,620.80
LIEUTENANT GOVERNOR, OFFICE OF THE	120	MCGEACHIN, JANICE K.	LIEUTENANT GOVERNOR	\$48,405.70
LIQUOR DIVISION, IDAHO STATE	185	ANDERSON, JEFFREY R.	ACTING DIRECTOR	\$0.00

** Daily Rate - Board Member

EXHIBIT D PAGE 4

Agency	Agency Code	Employee Name	Title	Annual Salary
LOTTERY COMMISSION, IDAHO STATE	440	ANDERSON, JEFFREY R.	EXECUTIVE DIRECTOR,	\$160,201.60
MEDICINE, BOARD OF	425	LAWLER, ANNE K.	EXECUTIVE DIRECTOR	\$103,812.80
MILITARY DIVISION	190	GARSHAK, MICHAEL J.	ADJUTANT GENERAL	\$147,659.20
NURSING, BOARD OF	426	BARRON, RUSSELL S.	EXEC DIR-NURSING BRD	\$114,400.00
OCCUPATIONAL LICENSES, BUREAU OF	427	PACKER, KELLEY R.	OCCUPTNL LIC BUR/BUR	\$94,494.40
OUTFITTERS AND GUIDES LICENSING BOARD	434	THOMASON, LORI K.	EXECUTIVE DIRECTOR	\$68,785.60
PARDONS AND PAROLE, COMMISSION OF	232	DOWELL, ASHLEY A.	EXEC DIR/PARDONS & P	\$114,753.60
PARKS AND RECREATION, DEPARTMENT OF	340	LANGHORST, DAVID R.	DIR-DEPT PARKS & REC	\$110,281.60
PERFORMANCE EVALUATIONS, OFFICE OF	104	MOHAN, RAKESH .	DIRECTOR LEG PERF EV	\$123,094.40
PERSI (PUBLIC EMPLOYEES RETIREMENT SYSTEM OF IDAHO	183	DRUM, DONALD D.	EXECUTIVE DIRECTOR	\$174,948.80
PHARMACY, BOARD OF	421	CHOPSKI, NICOLE L.	EXECUTIVE DIRECTOR	\$135,865.60
POLICE, IDAHO STATE	330	WILLS, KEDRICK R.	DIRECTOR-ISP	\$146,411.20
PUBLIC TELEVISION	520	PISANESCHI, RONALD L.	GENERAL MANAGER	\$116,604.80
PUBLIC UTILITIES COMMISSION	900	ANDERSON, ERIC R.	PUC COMMISSIONER	\$110,074.00
PUBLIC UTILITIES COMMISSION	900	KJELLANDER, PAUL .	PUC COMMISSIONER	\$110,074.00
PUBLIC UTILITIES COMMISSION	900	RAPER, KRISTINE A.	PUC COMMISSIONER	\$110,074.00
RACING, STATE COMMISSION	332	VACANT		
REAL ESTATE COMMISSION, IDAHO	429	BIRD, MICHELL M.	EXECUTIVE DIRECTOR	\$95,846.40
SECRETARY OF STATE, IDAHO OFFICE OF THE	130	DENNEY, LAWERENCE E.	SECRETARY OF STATE	\$117,556.70

** Daily Rate - Board Member

EXHIBIT D PAGE 5

Agency	Agency Code	Employee Name	Title	Annual Salary
SENATE, IDAHO	100	HILL, HAROLD B.	SENATE PRO TEM	\$23,415.00
STATE APPELLATE PUBLIC DEFENDER'S OFFICE	443	FREDERICKSEN, ERIC D.	CHIEF PUBLIC DEFENDE	\$114,691.20
STATE PUBLIC DEFENSE COMMISSION	437	ELLIOTT, KATHLEEN J.	EXEC DIRECTOR	\$94,764.80
STEM ACTION CENTER	179	HEMINGWAY, ANGELA K.	EXECUTIVE DIRECTOR	\$120,203.20
TAX APPEALS, BOARD OF	351	WALLACE, STEVEN L.	DIRECTOR/CLERK TO TH	\$97,094.40
TAX COMMISSION, IDAHO STATE	352	HARRIS, THOMAS G.	STATE TAX COMMISSION	\$102,049.00
TAX COMMISSION, IDAHO STATE	352	KATSILOMETES, TOM .	STATE TAX COMMISSION	\$102,049.00
TAX COMMISSION, IDAHO STATE	352	MOYLE, JANET L.	STATE TAX COMMISSION	\$102,049.00
TAX COMMISSION, IDAHO STATE	352	WERK, ELLIOT S.	STATE TAX COMMISSION	\$102,049.00
TRANSPORTATION, DEPARTMENT OF	290	NESS, BRIAN W.	DIRECTOR TRANS DEPT	\$215,696.00
TREASURER, STATE OFFICE OF THE	150	ELLSWORTH, JULIE A.	STATE TREASURER	\$117,556.70
UNIVERSITY OF IDAHO	514	GREEN, C S.	EXECUTIVES	\$419,993.60
VETERANS SERVICES	444	HAGEDORN, MARVIN F.	ADMIN DIV OF VET AFF	\$121,201.60
VETERINARY MEDICINE, BOARD OF	435	BROWN, JEREMY C.	EXECUTIVE DIRECTOR	\$60,465.60
VOCATIONAL REHABILITATION, IDAHO DIVISION OF	523	DONNELLAN, JANE W.	ADMINISTRATOR	\$116,064.00
WATER RESOURCES, DEPARTMENT OF	360	SPACKMAN, GARY L.	DIRECTOR	\$123,926.40
WORKFORCE DEVELOPMENT COUNCIL	178	SECRIST, WENDI A.	EXECUTIVE DIRECTOR	\$100,796.80

Total Number of Agencies	94
Total Number of Agency Heads	93

** Daily Rate - Board Member

Employee Name	Agency	Title	Annual Salary
HARSIN, BRYAN .	BOISE STATE UNIVERSITY	ATHLETIC-EXEMPT	\$1,550,016.00
RICE, LEON P.	BOISE STATE UNIVERSITY	ATHLETIC-EXEMPT	\$725,004.80
TROMP, MARLENE .	BOISE STATE UNIVERSITY	PRESIDENT	\$425,006.40
GREEN, C S.	UNIVERSITY OF IDAHO	EXECUTIVES	\$419,993.60
SATTERLEE, KEVIN D.	IDAHO STATE UNIVERSITY	PRESIDENT	\$400,000.00
APSEY, CURT B.	BOISE STATE UNIVERSITY	ATHLETIC-EXEMPT	\$369,512.00
MAYNARD, ROBERT M.	PERSI (PUBLIC EMPLOYEES RETIREMENT SYSTEM OF IDAHO	CHIEF INVESTMENT OFF	\$339,518.40
HILL, ZACHARY T.	BOISE STATE UNIVERSITY	ATHLETIC-EXEMPT	\$300,019.20
PRESNELL, GORDON H.	BOISE STATE UNIVERSITY	ATHLETIC-EXEMPT	\$300,019.20
WIENCEK, JOHN M.	UNIVERSITY OF IDAHO	PROVOST	\$296,732.80
ROARK, ANTHONY P.	BOISE STATE UNIVERSITY	VICE PRESIDENT	\$273,332.80
NELSON, JANET E.	UNIVERSITY OF IDAHO	VICE PRESIDENT	\$269,963.20
MCFADDEN, MARY C.	UNIVERSITY OF IDAHO	VP, UNIVERSITY ADVCM	\$267,113.60
LIGHTY, JOANN S.	BOISE STATE UNIVERSITY	DEAN	\$263,744.00
HEIL, MARK .	BOISE STATE UNIVERSITY	VICE PRESIDENT	\$262,558.40
BANNISTER, MARK .	BOISE STATE UNIVERSITY	FACULTY	\$258,377.60
WOODWORTH-NEY, LAURA .	IDAHO STATE UNIVERSITY	PROVOST & VICE PRESI	\$257,379.20
PALMER, KELLY P.	HEALTH AND WELFARE, DEPARTMENT OF	PHYSICIAN, MED DIREC	\$257,025.60
SWEARINGEN, WESTON Z.	HEALTH AND WELFARE, DEPARTMENT OF	PHYSICIAN, MED DIREC	\$257,025.60
JONES, GORDON S.	BOISE STATE UNIVERSITY	PROFESSIONAL EMPLOYE	\$256,921.60
BEDELL, BRADLEY .	BOISE STATE UNIVERSITY	ATHLETIC-EXEMPT	\$250,016.00

Executive Branch - Annual rate of pay in effect as of the pay period begin date for the 2nd payroll in January of each calendar year

Legislative Branch - Annual rate of pay in effect as of the pay period begin date for the 2nd payroll in December of each calendar year

Judicial Branch - Annual rate of pay in effect as of July 1st of each calendar year

Employee Name	Agency	Title	Annual Salary
FERGUSON, RICHARD D.	INSURANCE FUND, STATE	EXECUTIVE	\$250,016.00
KIESAU, ERIC D.	BOISE STATE UNIVERSITY	ATHLETIC-EXEMPT	\$250,016.00
RIDDLE, KENT F.	BOISE STATE UNIVERSITY	ATHLETIC-EXEMPT	\$250,016.00
SCHMEDDING, JEFFREY D.	BOISE STATE UNIVERSITY	ATHLETIC-EXEMPT	\$250,016.00
SNYDER, SCOTT D.	IDAHO STATE UNIVERSITY	DEAN	\$249,850.00
SIMIC, LAURA .	BOISE STATE UNIVERSITY	PROFESSIONAL EMPLOYE	\$246,376.00
CHOPIN, MARC C.	UNIVERSITY OF IDAHO	DEAN	\$244,129.60
PARRELLA, MICHAEL P.	UNIVERSITY OF IDAHO	DEAN	\$240,032.00
PEMBERTON, CYNTHIA L.	LEWIS-CLARK STATE COLLEGE	PRESIDENT	\$240,000.00
LONG, JERROLD A.	UNIVERSITY OF IDAHO	DEAN	\$238,950.40
STAUFFER, LARRY .	UNIVERSITY OF IDAHO	DEAN	\$238,160.00
FENSTERMAKER, JOHN A.	IDAHO STATE UNIVERSITY	CLINICAL ASSOC PROFE	\$235,768.00
CARNEY, GINGER E.	UNIVERSITY OF IDAHO	DEAN	\$234,998.40
BLACKMAN, HAROLD S.	BOISE STATE UNIVERSITY	VICE PRESIDENT	\$234,873.60
FOISY, BRIAN .	UNIVERSITY OF IDAHO	VP, FINANCE	\$234,208.00
DESAI, ABHILASH K.	HEALTH AND WELFARE, DEPARTMENT OF	PHYSICIAN, PSYCH SPE	\$233,396.80
HAHN, CHRISTINE G.	HEALTH AND WELFARE, DEPARTMENT OF	PHYSICIAN/EPIDEMLGST	\$233,396.80
NELSON, GLEN R.	IDAHO STATE UNIVERSITY	VICE PRESIDENT	\$232,876.80
WILSON, J'DEE R.	HEALTH AND WELFARE, DEPARTMENT OF	PHYSICIAN, PSYCH SPE	\$232,252.80
LUPTON, MARK .	HEALTH AND WELFARE, DEPARTMENT OF	PHYSICIAN, MED CLINI	\$231,566.40
PARK, SANG-JOON .	HEALTH AND WELFARE, DEPARTMENT OF	PHYSICIAN, PSYCH SPE	\$231,566.40

Executive Branch - Annual rate of pay in effect as of the pay period begin date for the 2nd payroll in January of each calendar year

Legislative Branch - Annual rate of pay in effect as of the pay period begin date for the 2nd payroll in December of each calendar year

Judicial Branch - Annual rate of pay in effect as of July 1st of each calendar year

Employee Name	Agency	Title	Annual Salary
FORCE, REX W.	IDAHO STATE UNIVERSITY	VICE PRESIDENT	\$231,212.80
WEBB, LESLIE J.	BOISE STATE UNIVERSITY	VICE PRESIDENT	\$231,192.00
MCDERMOTT, RANDI .	BOISE STATE UNIVERSITY	VICE PRESIDENT	\$231,046.40
JENSEN, ERIC L.	IDAHO STATE UNIVERSITY	CLINICAL ASST PROFES	\$229,528.00
FITZGERALD JR, WALTER L.	IDAHO STATE UNIVERSITY	DEAN	\$225,014.40
BURLEIGH, RICHARD B.	INSURANCE FUND, STATE	EXECUTIVE	\$223,017.60
SEEGMILLER, JEFFREY G.	UNIVERSITY OF IDAHO	DEPARTMENT HEAD/CHAI	\$220,916.80
MCGOWAN, KYLE .	IDAHO STATE UNIVERSITY	VICE PRESIDENT	\$220,000.00
NESS, BRIAN W.	TRANSPORTATION, DEPARTMENT OF	DIRECTOR TRANS DEPT	\$215,696.00
DANIELSON, SPENCER .	BOISE STATE UNIVERSITY	PROFESSIONAL EMPLOYE	\$215,009.60
BOHACH, CAROLYN H.	UNIVERSITY OF IDAHO	RESEARCH FACULTY	\$213,803.20
TINGEY, KENT M.	IDAHO STATE UNIVERSITY	VICE PRESIDENT	\$213,158.40
VACHA-HAASE, TAMMI .	BOISE STATE UNIVERSITY	DEAN	\$212,992.00
WOODHOUSE, WILLIAM M.	IDAHO STATE UNIVERSITY	ASSOCIATE DEAN	\$211,369.60
ESTEY, ALICIA S.	BOISE STATE UNIVERSITY	ASSOCIATE VICE PRESI	\$210,683.20
FRISCH, RICHARD L.	BOISE STATE UNIVERSITY	PROFESSIONAL EMPLOYE	\$210,184.00
FRANKLIN, GABRIEL J.	BOISE STATE UNIVERSITY	ATHLETIC-EXEMPT	\$210,017.60
HAXBY, MICHAEL T.	INSURANCE FUND, STATE	EXECUTIVE	\$209,019.20
KAHLER, DEAN R.	UNIVERSITY OF IDAHO	VICE PROVOST, STRTGC	\$208,083.20
HAMSO, MAGNI .	HEALTH AND WELFARE, DEPARTMENT OF	PHYSICIAN, PUBLIC HE	\$208,000.00
EWART, DANIEL R.	UNIVERSITY OF IDAHO	VP, INFRASTRUCTURE	\$207,688.00

Executive Branch - Annual rate of pay in effect as of the pay period begin date for the 2nd payroll in January of each calendar year

Legislative Branch - Annual rate of pay in effect as of the pay period begin date for the 2nd payroll in December of each calendar year

Judicial Branch - Annual rate of pay in effect as of July 1st of each calendar year

Employee Name	Agency	Title	Annual Salary
WEINHOLD, ANA J.	IDAHO STATE UNIVERSITY	CLINICAL ASSOC PROFE	\$206,020.00
HUGHES, WILLIAM L.	BOISE STATE UNIVERSITY	DIRECTOR	\$202,176.00
TURLEY-AMES, KANDI J.	IDAHO STATE UNIVERSITY	DEAN	\$201,905.60
GAWLIK, TERRY L.	UNIVERSITY OF IDAHO	EXECUTIVES	\$200,012.80
HOFFMAN, RANDAL S.	INSURANCE FUND, STATE	EXECUTIVE	\$199,388.80
FARNSWORTH, CHRISTOPHER S.	INSURANCE FUND, STATE	EXECUTIVE	\$199,035.20
THOMPSON, JOHN P.	INSURANCE FUND, STATE	EXECUTIVE	\$197,974.40
PIERCE, JAYE B.	INSURANCE FUND, STATE	EXECUTIVE	\$196,934.40
DUNNAGAN, TIMOTHY .	BOISE STATE UNIVERSITY	DEAN	\$196,601.60
CARR-CHELLMAN, ALISON A.	UNIVERSITY OF IDAHO	DEAN	\$195,603.20
PETRINO, PAUL V.	UNIVERSITY OF IDAHO	ATHLETIC COACH	\$195,603.20
FINSTUEN, ANDREW S.	BOISE STATE UNIVERSITY	OFFICER-EXEMPT	\$195,332.80
CORRY, SHAUNA J.	UNIVERSITY OF IDAHO	DEAN	\$192,524.80
MCMURTRY, JERRY .	UNIVERSITY OF IDAHO	DEAN	\$190,132.80
REDINGTON, LYNDA W.	IDAHO STATE UNIVERSITY	VICE PRESIDENT	\$190,008.00
SWANSON, STEVE .	BOISE STATE UNIVERSITY	PROFESSIONAL-ADMINIS	\$189,820.80
ANTON, CHRISTIAN J.	ENDOWMENT FUND INVESTMENT BOARD	INVESTMENT MANAGER	\$189,571.20
RITTS, BRADLEY .	UNIVERSITY OF IDAHO	ASSISTANT/ASSOCIATE	\$189,072.00
DURHAM, SHANNON L.	BOISE STATE UNIVERSITY	DEAN	\$188,739.20
STABEN, CHARLES A.	UNIVERSITY OF IDAHO	TEMPORARY FACULTY	\$187,449.60
HILL, TONY .	IDAHO STATE UNIVERSITY	RESEARCH ASSOCIATE,	\$186,721.60

Executive Branch - Annual rate of pay in effect as of the pay period begin date for the 2nd payroll in January of each calendar year

Legislative Branch - Annual rate of pay in effect as of the pay period begin date for the 2nd payroll in December of each calendar year

Judicial Branch - Annual rate of pay in effect as of July 1st of each calendar year

Employee Name	Agency	Title	Annual Salary
DAVIS-JOHNSON, MAX .	BOISE STATE UNIVERSITY	EXECUTIVE DIRECTOR-M	\$186,513.60
WOLFE, ROCHELLE .	BOISE STATE UNIVERSITY	MEDICAL DIRECTOR	\$185,931.20
JEPPESEN, DAVID J.	HEALTH AND WELFARE, DEPARTMENT OF	DIRECTOR	\$185,411.20
GAINES, RANDY .	IDAHO STATE UNIVERSITY	INFO OFCR, CHF	\$185,036.80
MARKS JR, LEE C.	BOISE STATE UNIVERSITY	ATHLETIC-EXEMPT	\$185,016.00
CASTLE, LYLE W.	IDAHO STATE UNIVERSITY	VICE PROVOST	\$184,953.60
WILDE, MATTHEW .	BOISE STATE UNIVERSITY	OFFICER-EXEMPT	\$184,828.80
DINUCCI, JO ELLEN .	BOISE STATE UNIVERSITY	OFFICER-EXEMPT	\$184,620.80
SMITH, ROBERT W.	UNIVERSITY OF IDAHO	REGULAR FACULTY	\$183,456.00
TOKLE, JOANNE G.	IDAHO STATE UNIVERSITY	DEAN	\$182,956.80
MICKELSEN, BRANDON C.	IDAHO STATE UNIVERSITY	DIRECTOR	\$181,891.84
BECKER, DENNIS R.	UNIVERSITY OF IDAHO	DEAN	\$181,500.80
JONES, JERALYN J.	BOISE STATE UNIVERSITY	PROFESSIONAL-HEALTH	\$181,184.64
ECKLES, BLAINE T.	UNIVERSITY OF IDAHO	DEAN OF STUDENTS	\$180,003.20
GIACOMAZZI, ANDREW .	BOISE STATE UNIVERSITY	DEAN	\$179,296.00
SCHOOLEY-PETTIS, DIANE K.	BOISE STATE UNIVERSITY	ASSOCIATE DEAN	\$179,150.40
HENDRICKS, CHER C.	UNIVERSITY OF IDAHO	VICE PROVOST	\$178,672.00
MILLER, SHAWN O.	BOISE STATE UNIVERSITY	EXECUTIVE DIRECTOR-M	\$177,902.40
TURNER, LINDSEY R.	BOISE STATE UNIVERSITY	PROFESSOR	\$177,715.20
SATZ, MICHAEL A.	UNIVERSITY OF IDAHO	CENTER EXEC. OFFICER	\$176,820.80
SHREEVE, JEAN'NE M.	UNIVERSITY OF IDAHO	RESEARCH FACULTY	\$176,488.00

Executive Branch - Annual rate of pay in effect as of the pay period begin date for the 2nd payroll in January of each calendar year

Legislative Branch - Annual rate of pay in effect as of the pay period begin date for the 2nd payroll in December of each calendar year

Judicial Branch - Annual rate of pay in effect as of July 1st of each calendar year

Employee Name	Agency	Title	Annual Salary
BUCK, CHARLES .	UNIVERSITY OF IDAHO	ASSOCVPRES, NORTHERN	\$176,051.20
ROHEIM, CATHY .	UNIVERSITY OF IDAHO	ASSOCIATE DEAN	\$176,009.60
SOLBRIG, RONALD M.	IDAHO STATE UNIVERSITY	PHYSICIAN	\$175,836.96
HYATT, TROY A.	BOISE STATE UNIVERSITY	DEPARTMENT CHAIR/HEA	\$175,801.60
THIROS, PAULINE .	IDAHO STATE UNIVERSITY	DIRECTOR	\$175,011.20
MCGUIRE, MARK A.	UNIVERSITY OF IDAHO	ASSOCIATE DEAN	\$174,990.40
DRUM, DONALD D.	PERSI (PUBLIC EMPLOYEES RETIREMENT SYSTEM OF IDAHO	EXECUTIVE DIRECTOR	\$174,948.80
NELSON, KENT E.	UNIVERSITY OF IDAHO	GENERAL COUNSEL	\$174,470.40
STOKES, LARRY S.	TRANSPORTATION, DEPARTMENT OF	DEPUTY DIRECTOR, ITD	\$174,096.00
PENG, CHING-AN .	UNIVERSITY OF IDAHO	DEPARTMENT HEAD/CHAI	\$173,680.00
WOOLLEY, DARRYL J.	UNIVERSITY OF IDAHO	ASSOCIATE DEAN	\$173,576.00
ADAMS, MARK L.	UNIVERSITY OF IDAHO	REGULAR FACULTY	\$173,326.40
MARINCIC, PATRICIA Z.	IDAHO STATE UNIVERSITY	ASSOCIATE VICE PRESI	\$173,035.20
OXFORD, JULIA T.	BOISE STATE UNIVERSITY	FACULTY/DIRECTOR	\$172,619.20
GRACE, SELENA M.	IDAHO STATE UNIVERSITY	VICE PROVOST	\$172,244.80
CAMPOS, LINDA .	UNIVERSITY OF IDAHO	CONTROLLER	\$172,078.40
RASMUSSEN, R S.	IDAHO STATE UNIVERSITY	DEAN	\$171,392.00
MINNICH, SCOTT A.	UNIVERSITY OF IDAHO	RESEARCH FACULTY	\$171,059.20
OWENS, CHRISTOPHER T.	IDAHO STATE UNIVERSITY	ASSOCIATE VICE PRESI	\$170,331.20
HANSEN, ZEYNEP K.	BOISE STATE UNIVERSITY	ASSOCIATE VICE PRESI	\$170,019.20
PETTY, BARBARA D.	UNIVERSITY OF IDAHO	ASSOCIATE DEAN	\$169,977.60

Executive Branch - Annual rate of pay in effect as of the pay period begin date for the 2nd payroll in January of each calendar year

Legislative Branch - Annual rate of pay in effect as of the pay period begin date for the 2nd payroll in December of each calendar year

Judicial Branch - Annual rate of pay in effect as of July 1st of each calendar year

Employee Name	Agency	Title	Annual Salary
GOEBEL, PATRICK C.	UNIVERSITY OF IDAHO	DEPARTMENT HEAD/CHAI	\$168,979.20
PHENICIE, ROBERT A.	IDAHO STATE UNIVERSITY	ATHLETIC-EXEMPT	\$168,875.20
QUINLAN, SEAN M.	UNIVERSITY OF IDAHO	DEAN	\$168,875.20
SNOW-GERONO, JENNIFER L.	BOISE STATE UNIVERSITY	DEAN	\$168,688.00
HUBBERT, ANN .	BOISE STATE UNIVERSITY	FACULTY	\$168,417.60
OSTROM, LEE T.	UNIVERSITY OF IDAHO	CENTER EXEC. OFFICER	\$168,168.00
POWELL, PAUL R.	BOISE STATE UNIVERSITY	EXECUTIVE DIRECTOR	\$167,960.00
SCHULTE, MARVIN K.	IDAHO STATE UNIVERSITY	CHAIRMAN-PROFESSOR	\$167,939.20
SCHOU, COREY D.	IDAHO STATE UNIVERSITY	FACULTY	\$166,441.60
LEWIS, EDWIN E.	UNIVERSITY OF IDAHO	PROG HEAD/DIST DIR/S	\$165,963.20
LAWRENCE, TORREY E.	UNIVERSITY OF IDAHO	VICE PROVOST	\$165,942.40
HITE, ROBERT D.	IDAHO STATE UNIVERSITY	CONTROLLER, ISU	\$165,547.20
WILLIS, BARRY .	UNIVERSITY OF IDAHO	ASSOCIATE DEAN	\$165,401.60
FORD, CHANDRA .	UNIVERSITY OF IDAHO	EXECUTIVES	\$165,006.40
KENDALL, LAURA .	BOISE STATE UNIVERSITY	EXECUTIVE DIRECTOR	\$165,006.40
WOLTER, BRENT .	IDAHO STATE UNIVERSITY	FACULTY	\$165,000.00
WHEELER, MARK E.	BOISE STATE UNIVERSITY	EXECUTIVE DIRECTOR-M	\$164,528.00
DACEY, RAYMOND .	UNIVERSITY OF IDAHO	REGULAR FACULTY	\$164,236.80
HIRASE-STACEY, JOANNE .	IDAHO STATE UNIVERSITY	OFFICER-EXEMPT	\$163,779.20
WUTHRICH, CHRISTIAN K.	BOISE STATE UNIVERSITY	OFFICER-EXEMPT	\$163,321.60
MCGRATH, TRAVIS C.	TRANSPORTATION, DEPARTMENT OF	CHF OPERATIONS OFFCR	\$163,134.40

Executive Branch - Annual rate of pay in effect as of the pay period begin date for the 2nd payroll in January of each calendar year

Legislative Branch - Annual rate of pay in effect as of the pay period begin date for the 2nd payroll in December of each calendar year

Judicial Branch - Annual rate of pay in effect as of July 1st of each calendar year

Employee Name	Agency	Title	Annual Salary
HAMILTON, MELINDA .	UNIVERSITY OF IDAHO	DEPARTMENT HEAD/CHAI	\$163,072.00
FREEMUTH, JOHN C.	BOISE STATE UNIVERSITY	DEPARTMENT CHAIR/HEA	\$162,864.00
PITMAN, JEFFREY S.	BOISE STATE UNIVERSITY	ATHLETIC-EXEMPT	\$161,740.80
LATIMER, KEITH M.	INSURANCE FUND, STATE	IT COMPUTER	\$161,636.80
FISHER, JOY S.	UNIVERSITY OF IDAHO	EXEC DIR, UI FOUNDAT	\$161,324.80
POOLE, SHELLE .	BOISE STATE UNIVERSITY	FACULTY	\$161,054.40
O'BRIEN, MALCOLM E.	INSURANCE FUND, STATE	ADMINISTRATIVE	\$160,929.60
CASPER, GEORGE E.	IDAHO STATE UNIVERSITY	DIRECTOR	\$160,825.60
SHOOK, STEVEN R.	UNIVERSITY OF IDAHO	ASSOCIATE DEAN	\$160,804.80
ANDERSON, JEFFREY R.	LIQUOR DIVISION, IDAHO STATE	ACTING DIRECTOR	\$160,201.60
	LOTTERY COMMISSION, IDAHO STATE	EXECUTIVE DIRECTOR,	
TEWALT, JOSH D.	CORRECTION, DEPARTMENT OF	DIRECTOR-CORRECTION	\$160,014.40
NEILL, MARK W.	IDAHO STATE UNIVERSITY	DEAN	\$159,619.20
CINKOVICH, KRIS A.	UNIVERSITY OF IDAHO	ATHLETIC COACH	\$159,411.20
WOOD, JUSTIN P.	IDAHO STATE UNIVERSITY	ASSISTANT PROFESSOR	\$159,411.20
FREEMAN, MATTHEW J.	EDUCATION, STATE BOARD OF	EXECUTIVE DIRECTOR	\$159,265.60
BOLT, BRIAN E.	BOISE STATE UNIVERSITY	DIRECTOR	\$159,203.20
KLINE, KENNETH .	BOISE STATE UNIVERSITY	EXECUTIVE DIRECTOR-M	\$159,078.40
KOLOK, ALAN S.	UNIVERSITY OF IDAHO	DEPARTMENT HEAD/CHAI	\$158,724.80
COX, ELLIOT .	BOISE STATE UNIVERSITY	PROFESSIONAL EMPLOYE	\$158,537.60
	BUILDING SAFETY, DIVISION OF	SCHOOL SECURITY ANAL	

Executive Branch - Annual rate of pay in effect as of the pay period begin date for the 2nd payroll in January of each calendar year

Legislative Branch - Annual rate of pay in effect as of the pay period begin date for the 2nd payroll in December of each calendar year

Judicial Branch - Annual rate of pay in effect as of July 1st of each calendar year

Employee Name	Agency	Title	Annual Salary
MCMANUS, KEVIN P.	INSURANCE FUND, STATE	TECHNICAL	\$158,371.20
BURDICK, ROGER .	JUDICIAL BRANCH	CHIEF JUSTICE	\$158,200.00
GARDNER, JOHN .	BOISE STATE UNIVERSITY	OFFICER-EXEMPT	\$157,996.80
HENRY, KAREN R.	BOISE STATE UNIVERSITY	ASSOCIATE VICE PRESI	\$157,913.60
RODRIGUEZ, RAMON P.	IDAHO STATE UNIVERSITY	CHAIRMAN-ASSOC PROFE	\$157,830.40
JAIN, AMIT .	BOISE STATE UNIVERSITY	ASSOCIATE CHAIR/HEAD	\$157,643.20
ADAMS, JENNIFER L.	IDAHO STATE UNIVERSITY	CLINICAL ASSOC PROFE	\$157,560.00
STEGNER, JOSEPH .	UNIVERSITY OF IDAHO	SPECIAL ASSISTANT TO	\$157,560.00
RUHLAND, JAMES D.	INSURANCE FUND, STATE	IT COMPUTER	\$157,331.20
POWERS, JOELLE D.	BOISE STATE UNIVERSITY	ASSOCIATE DEAN	\$156,936.00
COLBERG, PATRICIA J.	UNIVERSITY OF IDAHO	DEPARTMENT HEAD/CHAI	\$156,395.20
BUFFAT, BROOKE A.	IDAHO STATE UNIVERSITY	CLINICAL ASSOC PROFE	\$155,646.40
HAUGE, ZACKARY A.	GOVERNOR, OFFICE OF THE	CHIEF OF STAFF - GOV	\$155,563.20
BICKNELL-HOLMES, TRACY .	BOISE STATE UNIVERSITY	DEAN	\$155,438.40
BEVAN, G R.	JUDICIAL BRANCH	JUSTICE	\$155,200.00
BRODY, ROBYN M.	JUDICIAL BRANCH	JUSTICE	\$155,200.00
MOELLER, GREGORY W.	JUDICIAL BRANCH	JUSTICE	\$155,200.00
STEGNER, JOHN R.	JUDICIAL BRANCH	JUSTICE	\$155,200.00
SCOTT, CHRISTOPHER L.	BOISE STATE UNIVERSITY	FACULTY	\$155,126.40
	BOISE STATE UNIVERSITY	PROFESSIONAL EMPLOYE	
LOWE, SCOTT E.	BOISE STATE UNIVERSITY	ASSOCIATE DEAN	\$155,001.60

Executive Branch - Annual rate of pay in effect as of the pay period begin date for the 2nd payroll in January of each calendar year

Legislative Branch - Annual rate of pay in effect as of the pay period begin date for the 2nd payroll in December of each calendar year

Judicial Branch - Annual rate of pay in effect as of July 1st of each calendar year

Employee Name	Agency	Title	Annual Salary
BURNS, MICHAEL E.	BOISE STATE UNIVERSITY	ATHLETIC-EXEMPT	\$154,502.40
FUES, DEREK J.	INSURANCE FUND, STATE	IT COMPUTER	\$154,440.00
MASON, BARBARA .	IDAHO STATE UNIVERSITY	FACULTY	\$154,419.20
DOUMIT, MATTHEW E.	UNIVERSITY OF IDAHO	ASSOCIATE DEAN	\$154,377.60
LEIBROCK, LARRY R.	IDAHO STATE UNIVERSITY	VISITING FACULTY	\$154,336.00
MATTHEWS, WESLEY T.	UNIVERSITY OF IDAHO	EXEC DIR, HUMAN RESO	\$154,190.40
MILLER, JOHN A.	UNIVERSITY OF IDAHO	REGULAR FACULTY	\$153,732.80
IMEL, GEORGE R.	IDAHO STATE UNIVERSITY	FACULTY	\$153,608.00
FORNEY, LARRY J.	UNIVERSITY OF IDAHO	REGULAR FACULTY	\$153,358.40
COLLINS, KRISTINE M.	BOISE STATE UNIVERSITY	OFFICER-EXEMPT	\$153,337.60
OLIPHANT, CATHERINE M.	IDAHO STATE UNIVERSITY	CHAIRMAN-PROFESSOR	\$153,337.60
JOHNSON, BRIAN .	UNIVERSITY OF IDAHO	ASSTVPRES, FACILITIE	\$153,212.80
MARR, JOHN P.	BOISE STATE UNIVERSITY	FACULTY	\$152,734.40
GRISWOLD, LAUREN .	BOISE STATE UNIVERSITY	PROFESSIONAL EMPLOYE	\$152,568.00
HAHN, GREGORY W.	BOISE STATE UNIVERSITY	OFFICER-EXEMPT	\$152,568.00
KRAUT, MARLA A.	UNIVERSITY OF IDAHO	DEPARTMENT HEAD/CHAI	\$152,464.00
LUCKHART, SHIRLEY .	UNIVERSITY OF IDAHO	RESEARCH FACULTY	\$152,380.80
RUSSELL, JOHN T.	UNIVERSITY OF IDAHO	DEPARTMENT HEAD/CHAI	\$152,152.00
SCOTT, ERIC W.	BOISE STATE UNIVERSITY	ASSOCIATE VICE PRESI	\$152,006.40
WADSWORTH, THOMAS G.	IDAHO STATE UNIVERSITY	ASSISTANT DEAN	\$152,006.40
ASTON, DAVID E.	UNIVERSITY OF IDAHO	DEPARTMENT HEAD/CHAI	\$151,923.20

Executive Branch - Annual rate of pay in effect as of the pay period begin date for the 2nd payroll in January of each calendar year

Legislative Branch - Annual rate of pay in effect as of the pay period begin date for the 2nd payroll in December of each calendar year

Judicial Branch - Annual rate of pay in effect as of July 1st of each calendar year

Employee Name	Agency	Title	Annual Salary
RODGERS, DAVID W.	IDAHO STATE UNIVERSITY	ASSOCIATE VICE PRESI	\$151,804.42
WAITS, LISETTE P.	UNIVERSITY OF IDAHO	DEPARTMENT HEAD/CHAI	\$151,216.00
MILSTEAD, ERIC B.	LEGISLATIVE SERVICES OFFICE	DIRECTOR	\$150,446.40
HARBISON, SUZY .	BOISE STATE UNIVERSITY	ASSOCIATE DIRECTOR	\$150,238.40
BEYERLEIN, STEVEN .	UNIVERSITY OF IDAHO	DEPARTMENT HEAD/CHAI	\$150,196.80
HLAVAC, MICHAEL E.	INSURANCE FUND, STATE	ADMINISTRATIVE	\$150,092.80
HUNTER, BENJAMIN A.	UNIVERSITY OF IDAHO	DEAN	\$150,009.60
MASTERS, ANDREW L.	HEALTH AND WELFARE, DEPARTMENT OF	DIVISION ADMINISTRAT	\$150,009.60
SMALL, BRIAN C.	UNIVERSITY OF IDAHO	REGULAR FACULTY	\$149,843.20
GOULD, CECELIA R.	AGRICULTURE, DEPARTMENT OF	DIRECTOR- DEPT OF AG	\$149,385.60
BAXTER, RYAN .	BOISE STATE UNIVERSITY	PROFESSOR	\$149,344.00
MAGEN, RANDY H.	BOISE STATE UNIVERSITY	DEPARTMENT CHAIR/HEA	\$148,907.20
CHEN, JASON C.	IDAHO STATE UNIVERSITY	ASSISTANT PROFESSOR	\$148,824.00
FISHER JR, ROBERT J.	IDAHO STATE UNIVERSITY	ASSOCIATE DEAN	\$148,241.60
REVIER, JANI L.	LABOR, DEPARTMENT OF	DIRECTOR, LABOR	\$148,220.80
CARTER, LINDA E.	HEALTH AND WELFARE, DEPARTMENT OF	PHYSICIAN, PSYCH SPE	\$148,200.00
GRATTON, DAVID W.	JUDICIAL BRANCH	COURT OF APPEALS JUD	\$148,200.00
THOMAS, SARA B.	JUDICIAL BRANCH	ADMINISTRATIVE DIREC	\$148,200.00
DUNZIK-GOUGAR, MARY LOU .	IDAHO STATE UNIVERSITY	CHAIRMAN-ASSOC PROFE	\$148,054.40
SCHRIEVER, EDWARD B.	FISH AND GAME, DEPARTMENT OF	DIRECTOR	\$148,054.40
BENNER, SHAWN G.	BOISE STATE UNIVERSITY	ASSOCIATE DEAN	\$147,971.20

Executive Branch - Annual rate of pay in effect as of the pay period begin date for the 2nd payroll in January of each calendar year

Legislative Branch - Annual rate of pay in effect as of the pay period begin date for the 2nd payroll in December of each calendar year

Judicial Branch - Annual rate of pay in effect as of July 1st of each calendar year

Employee Name	Agency	Title	Annual Salary
WOOD, ROBERT H.	BOISE STATE UNIVERSITY	FACULTY/DIRECTOR	\$147,763.20
GARSHAK, MICHAEL J.	MILITARY DIVISION	ADJUTANT GENERAL	\$147,659.20
NIES, MARY A.	IDAHO STATE UNIVERSITY	FACULTY	\$147,472.00
FELDSTEIN, STEVEN J.	BOISE STATE UNIVERSITY	FACULTY	\$147,409.60
TREXLER, WESTON D.	INSURANCE, DEPARTMENT OF	DEPUTY DIRECTOR, INS	\$147,368.00
DUKE, RUSSELL A.	HEALTH DISTRICT 4 (CENTRAL)	DIRECTOR DIST HEALTH	\$146,868.80
FILZEN, JOSHUA .	BOISE STATE UNIVERSITY	FACULTY	\$146,432.00
WILLS, KEDRICK R.	POLICE, IDAHO STATE	DIRECTOR-ISP	\$146,411.20
CADY, PAUL S.	IDAHO STATE UNIVERSITY	FACULTY	\$146,120.00
LAWRENCE, JOHN J.	UNIVERSITY OF IDAHO	REGULAR FACULTY	\$146,120.00
ROLFSEN, TRACEY K.	INSURANCE FUND, STATE	PROFESSIONAL	\$146,120.00
STONE, ROBERT W.	UNIVERSITY OF IDAHO	REGULAR FACULTY	\$146,016.00
POPE, CHAD L.	IDAHO STATE UNIVERSITY	FACULTY	\$145,974.40
SEAMON, RICHARD H.	UNIVERSITY OF IDAHO	REGULAR FACULTY	\$145,558.40
CRAWFORD, BRIAN .	IDAHO STATE UNIVERSITY	DIRECTOR	\$145,412.80
RINDLISBACHER, BLAKE A.	TRANSPORTATION, DEPARTMENT OF	TRANS ENGINEERING DI	\$145,267.20
BRAILSFORD, AMANDA K.	JUDICIAL BRANCH	COURT OF APPEALS JUD	\$145,200.00
HUSKEY, MOLLY J.	JUDICIAL BRANCH	COURT OF APPEALS JUD	\$145,200.00
LORELLO, JESSICA M.	JUDICIAL BRANCH	COURT OF APPEALS JUD	\$145,200.00
ANDERSON, MARK D.	UNIVERSITY OF IDAHO	REGULAR FACULTY	\$145,184.00
URIBE-FLORES, LIDA .	BOISE STATE UNIVERSITY	FACULTY	\$145,183.17

Executive Branch - Annual rate of pay in effect as of the pay period begin date for the 2nd payroll in January of each calendar year

Legislative Branch - Annual rate of pay in effect as of the pay period begin date for the 2nd payroll in December of each calendar year

Judicial Branch - Annual rate of pay in effect as of July 1st of each calendar year

Employee Name	Agency	Title	Annual Salary
URIBE-FLORES, LIDA .	BOISE STATE UNIVERSITY	DEPARTMENT CHAIR/HEA	See Previous
FOSTER, JAMES .	UNIVERSITY OF IDAHO	REGULAR FACULTY	\$145,017.60
WICHMAN, HOLLY A.	UNIVERSITY OF IDAHO	REGULAR FACULTY	\$145,017.60
PIETRZAK, DALE R.	UNIVERSITY OF IDAHO	DEPARTMENT HEAD/CHAI	\$144,996.80
CHEN, LINDA H.	UNIVERSITY OF IDAHO	REGULAR FACULTY	\$144,726.40
OLMSTEAD, JOHN B.	UNIVERSITY OF IDAHO	DIRECTOR, GOVERNMENT	\$144,435.20
ADAMS, ALEX J.	FINANCIAL MANAGEMENT, DIVISION OF	ADMINISTRATOR-DFM	\$144,185.60
ROBISON, BARRIE D.	UNIVERSITY OF IDAHO	REGULAR FACULTY	\$144,123.20
VIERLING, LEE A.	UNIVERSITY OF IDAHO	DEPARTMENT HEAD/CHAI	\$144,123.20
FUREY III, SHERMAN F.	ATTORNEY GENERAL, OFFICE OF THE	CHIEF DEPUTY ATTNG G	\$143,956.80
RICHY, WILLIAM B.	MILITARY DIVISION	DIRECTOR IOEM	\$143,852.80
STINSON, LORI M.	LEWIS-CLARK STATE COLLEGE	PROVOST & VICE PRESI	\$143,221.00
MILLER, VINCENT P.	IDAHO STATE UNIVERSITY	DIRECTOR	\$142,896.00
HIROMOTO, ROBERT .	UNIVERSITY OF IDAHO	REGULAR FACULTY	\$142,750.40
ELLERTSON, SHARI .	BOISE STATE UNIVERSITY	DIRECTOR	\$142,542.40
NEILL, KAREN S.	IDAHO STATE UNIVERSITY	DEAN	\$142,438.40
CHRISTENSEN, RICHARD S.	JUDICIAL BRANCH	ADMINISTRATIVE JUDGE	\$142,200.00
GASKILL, JAY P.	JUDICIAL BRANCH	ADMINISTRATIVE JUDGE	\$142,200.00
MOODY, MELISSA N.	JUDICIAL BRANCH	ADMINISTRATIVE JUDGE	\$142,200.00
NAFTZ, ROBERT C.	JUDICIAL BRANCH	ADMINISTRATIVE JUDGE	\$142,200.00
TINGEY, JOEL E.	JUDICIAL BRANCH	ADMINISTRATIVE JUDGE	\$142,200.00

Executive Branch - Annual rate of pay in effect as of the pay period begin date for the 2nd payroll in January of each calendar year

Legislative Branch - Annual rate of pay in effect as of the pay period begin date for the 2nd payroll in December of each calendar year

Judicial Branch - Annual rate of pay in effect as of July 1st of each calendar year

Employee Name	Agency	Title	Annual Salary
WIEBE, S E.	JUDICIAL BRANCH	ADMINISTRATIVE JUDGE	\$142,200.00
WILDMAN, ERIC J.	JUDICIAL BRANCH	ADMINISTRATIVE JUDGE	\$142,200.00
WOLFF, LORI A.	HEALTH AND WELFARE, DEPARTMENT OF	DEPUTY DIRECTOR	\$142,168.00
DELANGE, BRETT T.	ATTORNEY GENERAL, OFFICE OF THE	DEPUTY ATTORNEY GENE	\$141,606.40
EARLY, DARRELL G.	ATTORNEY GENERAL, OFFICE OF THE	DEPUTY ATTORNEY GENE	\$141,606.40
KANE, BRIAN P.	ATTORNEY GENERAL, OFFICE OF THE	ASST CHIEF DPTY/CHIE	\$141,606.40
MCKAY, NICOLE S.	ATTORNEY GENERAL, OFFICE OF THE	DEPUTY ATTORNEY GENE	\$141,606.40
OLSEN, STEVEN L.	ATTORNEY GENERAL, OFFICE OF THE	DEPUTY ATTORNEY GENE	\$141,606.40
SNOOK, ANDREW J.	ATTORNEY GENERAL, OFFICE OF THE	DEPUTY ATTORNEY GENE	\$141,606.40
ZAHN, COLLEEN D.	ATTORNEY GENERAL, OFFICE OF THE	DEPUTY ATTORNEY GENE	\$141,606.40
JOHNSON, BRIAN K.	UNIVERSITY OF IDAHO	REGULAR FACULTY	\$141,564.80
MCARTHUR, CHARLENE R.	TRANSPORTATION, DEPARTMENT OF	CHIEF ADMIN OFFICER/	\$141,544.00
HETTINGER, ELIZABETH .	HEALTH AND WELFARE, DEPARTMENT OF	DEPUTY DIRECTOR	\$141,481.60
MCINTOSH, CHRISTOPHER S.	UNIVERSITY OF IDAHO	DEPARTMENT HEAD/CHAI	\$141,481.60
MILLER, STEPHEN R.	UNIVERSITY OF IDAHO	ASSOCIATE DEAN	\$141,315.20
PIMENTEL, DAVID .	UNIVERSITY OF IDAHO	ASSOCIATE DEAN	\$141,169.60
JOHNSON, EVELYN .	BOISE STATE UNIVERSITY	PROFESSOR	\$141,128.00
THIEDE, KEITH W.	BOISE STATE UNIVERSITY	ASSOCIATE DEAN	\$141,128.00
GRIEB, TERRANCE P.	UNIVERSITY OF IDAHO	REGULAR FACULTY	\$141,024.00
MADARAS-KELLY, KARL .	IDAHO STATE UNIVERSITY	FACULTY	\$140,836.80
NEIL, JENNIFER L.	BOISE STATE UNIVERSITY	EXECUTIVE DIRECTOR	\$140,753.60

Executive Branch - Annual rate of pay in effect as of the pay period begin date for the 2nd payroll in January of each calendar year

Legislative Branch - Annual rate of pay in effect as of the pay period begin date for the 2nd payroll in December of each calendar year

Judicial Branch - Annual rate of pay in effect as of July 1st of each calendar year

Employee Name	Agency	Title	Annual Salary
WONDERLICH, BRIAN C.	GOVERNOR, OFFICE OF THE	COUNSEL TO GOVERNOR	\$140,566.40
LLEWELLYN, DONNA .	BOISE STATE UNIVERSITY	EXECUTIVE DIRECTOR	\$140,524.80
PAUL, AMY K.	IDAHO STATE UNIVERSITY	CLINICAL ASST PROFES	\$140,504.00
COLLIER, ROBERT J.	UNIVERSITY OF IDAHO	DEPARTMENT HEAD/CHAI	\$140,483.20
ALVES-FOSS, JAMES .	UNIVERSITY OF IDAHO	DEPARTMENT HEAD/CHAI	\$140,379.20
BRUCE, GONZALO .	BOISE STATE UNIVERSITY	PROFESSIONAL EMPLOYE	\$140,337.60
ALLEY, ZACHARY .	BOISE STATE UNIVERSITY	ATHLETIC-EXEMPT	\$140,004.80
BROWN, JALIL L.	BOISE STATE UNIVERSITY	ATHLETIC-EXEMPT	\$140,004.80
EGGINTON, JARED F.	BOISE STATE UNIVERSITY	FACULTY	\$140,004.80
SCHNEIDER, JENNIFER .	BOISE STATE UNIVERSITY	ASSOCIATE DEAN	\$140,004.80
STALLINGS, MATTHEW .	BOISE STATE UNIVERSITY	PROFESSOR	\$140,004.80
SHADLE, SUSAN E.	BOISE STATE UNIVERSITY	DIRECTOR	\$139,880.00
BUTLER, STEPHANIE .	INSURANCE FUND, STATE	PROFESSIONAL	\$139,713.60
RICHARDS, LOWELL W.	IDAHO STATE UNIVERSITY	ASSOCIATE VICE PRESI	\$139,630.40
METLEN, SCOTT K.	UNIVERSITY OF IDAHO	DEPARTMENT HEAD/CHAI	\$139,256.00
BAIL, DEBORAH A.	JUDICIAL BRANCH	DISTRICT JUDGE	\$139,200.00
BARTON, PETER G.	JUDICIAL BRANCH	DISTRICT JUDGE	\$139,200.00
BASKIN, NANCY A.	JUDICIAL BRANCH	DISTRICT JUDGE	\$139,200.00
BOYCE, STEVEN W.	JUDICIAL BRANCH	DISTRICT JUDGE	\$139,200.00
BRODY, JONATHAN P.	JUDICIAL BRANCH	DISTRICT JUDGE	\$139,200.00
BROWN, MITCHELL W.	JUDICIAL BRANCH	DISTRICT JUDGE	\$139,200.00

Executive Branch - Annual rate of pay in effect as of the pay period begin date for the 2nd payroll in January of each calendar year

Legislative Branch - Annual rate of pay in effect as of the pay period begin date for the 2nd payroll in December of each calendar year

Judicial Branch - Annual rate of pay in effect as of July 1st of each calendar year

Employee Name	Agency	Title	Annual Salary
BRUDIE, JEFF M.	JUDICIAL BRANCH	DISTRICT JUDGE	\$139,200.00
BUCHANAN, BARBARA A.	JUDICIAL BRANCH	DISTRICT JUDGE	\$139,200.00
CARNAROLI, RUDOLPH E.	JUDICIAL BRANCH	DISTRICT JUDGE	\$139,200.00
CAWTHON, JAMES S.	JUDICIAL BRANCH	DISTRICT JUDGE	\$139,200.00
CLUFF, BENJAMIN J.	JUDICIAL BRANCH	DISTRICT JUDGE	\$139,200.00
COURTNEY, ANDREA L.	JUDICIAL BRANCH	DISTRICT JUDGE	\$139,200.00
DUNN, STEPHEN S.	JUDICIAL BRANCH	DISTRICT JUDGE	\$139,200.00
EMORY, ROSEMARY A.	JUDICIAL BRANCH	DISTRICT JUDGE	\$139,200.00
FITZMAURICE, GREGORY .	JUDICIAL BRANCH	DISTRICT JUDGE	\$139,200.00
HARRIS, ROGER B.	JUDICIAL BRANCH	DISTRICT JUDGE	\$139,200.00
HAYNES, LANSING L.	JUDICIAL BRANCH	DISTRICT JUDGE	\$139,200.00
HIPPLER, S J.	JUDICIAL BRANCH	DISTRICT JUDGE	\$139,200.00
HOAGLAND, S A.	JUDICIAL BRANCH	DISTRICT JUDGE	\$139,200.00
JUDGE, JOHN C.	JUDICIAL BRANCH	DISTRICT JUDGE	\$139,200.00
MEDEMA, JONATHAN M.	JUDICIAL BRANCH	DISTRICT JUDGE	\$139,200.00
MEYER, CYNTHIA K.	JUDICIAL BRANCH	DISTRICT JUDGE	\$139,200.00
MILLER, PATRICK J.	JUDICIAL BRANCH	DISTRICT JUDGE	\$139,200.00
MITCHELL, J T.	JUDICIAL BRANCH	DISTRICT JUDGE	\$139,200.00
NORTON, LYNN G.	JUDICIAL BRANCH	DISTRICT JUDGE	\$139,200.00
NYE, CHRISTOPHER S.	JUDICIAL BRANCH	DISTRICT JUDGE	\$139,200.00
PETTY, GENE A.	JUDICIAL BRANCH	DISTRICT JUDGE	\$139,200.00

Executive Branch - Annual rate of pay in effect as of the pay period begin date for the 2nd payroll in January of each calendar year

Legislative Branch - Annual rate of pay in effect as of the pay period begin date for the 2nd payroll in December of each calendar year

Judicial Branch - Annual rate of pay in effect as of July 1st of each calendar year

Employee Name	Agency	Title	Annual Salary
PICKETT, BRUCE L.	JUDICIAL BRANCH	DISTRICT JUDGE	\$139,200.00
REARDON, M J.	JUDICIAL BRANCH	DISTRICT JUDGE	\$139,200.00
SCOTT, JASON D.	JUDICIAL BRANCH	DISTRICT JUDGE	\$139,200.00
SIMPSON, DARREN B.	JUDICIAL BRANCH	DISTRICT JUDGE	\$139,200.00
SOUTHWORTH, GEORGE A.	JUDICIAL BRANCH	DISTRICT JUDGE	\$139,200.00
THOMPSON, STEVAN H.	JUDICIAL BRANCH	DISTRICT JUDGE	\$139,200.00
TRIBE, MICHAEL P.	JUDICIAL BRANCH	DISTRICT JUDGE	\$139,200.00
VANDERVELDE, DAVIS F.	JUDICIAL BRANCH	DISTRICT JUDGE	\$139,200.00
WATKINS JR, DANE H.	JUDICIAL BRANCH	DISTRICT JUDGE	\$139,200.00
WAYMAN, SCOTT .	JUDICIAL BRANCH	DISTRICT JUDGE	\$139,200.00
WHITNEY, THOMAS W.	JUDICIAL BRANCH	DISTRICT JUDGE	\$139,200.00
WILLIAMSON, NED C.	JUDICIAL BRANCH	DISTRICT JUDGE	\$139,200.00
WOODS, LINDSAY S.	BOISE STATE UNIVERSITY	ASSOCIATE DEAN	\$139,193.60
KEALEY, THOMAS F.	COMMERCE, DEPARTMENT OF	DIRECTOR	\$139,068.80
MILLER, DUSTIN T.	LANDS, DEPARTMENT OF	DIRECTOR	\$139,068.80
COSENS, BARBARA A.	UNIVERSITY OF IDAHO	REGULAR FACULTY	\$139,006.40
CHRISTENSEN, RICHARD .	UNIVERSITY OF IDAHO	DEPARTMENT HEAD/CHAI	\$138,985.60
ROBINSON, RENEE F.	IDAHO STATE UNIVERSITY	ASSOCIATE PROFESSOR	\$138,964.80
CORRAL, KAREN D.	BOISE STATE UNIVERSITY	DEPARTMENT CHAIR/HEA	\$138,819.20
BISBEE, YOLANDA J.	UNIVERSITY OF IDAHO	CHIEF DIVERSITY OFFI	\$138,798.40
TELESETSKY, ANASTASIA M.	UNIVERSITY OF IDAHO	REGULAR FACULTY	\$138,632.00

Executive Branch - Annual rate of pay in effect as of the pay period begin date for the 2nd payroll in January of each calendar year

Legislative Branch - Annual rate of pay in effect as of the pay period begin date for the 2nd payroll in December of each calendar year

Judicial Branch - Annual rate of pay in effect as of July 1st of each calendar year

Employee Name	Agency	Title	Annual Salary
NGUYEN, ELAINE .	IDAHO STATE UNIVERSITY	ASSISTANT PROFESSOR	\$138,590.40
BRESKE, MICHAEL J.	UNIVERSITY OF IDAHO	ATHLETIC COACH	\$138,548.80
IWERSEN, KEVIN W.	JUDICIAL BRANCH	CHIEF INFORMATION OF	\$138,308.00
LITTLE, BRAD J.	GOVERNOR, OFFICE OF THE	GOVERNOR	\$138,302.00
		Number of employees: 357	

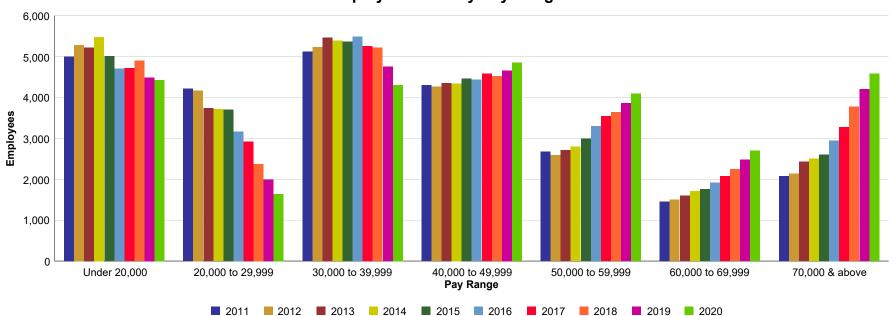
Executive Branch - Annual rate of pay in effect as of the pay period begin date for the 2nd payroll in January of each calendar year Legislative Branch - Annual rate of pay in effect as of the pay period begin date for the 2nd payroll in December of each calendar year Judicial Branch - Annual rate of pay in effect as of July 1st of each calendar year The source of funds for employee salaries can be appropriated general, dedicated or federal funds (or a mix thereof) or non-appropriated funds (such as university local funds)

State Controller's Office State of Idaho Salaries > or = to Governor's Salary

YEAR	GOV'S ANNUAL SALARY	HIGHEST PAID EMPLOYEE	# OF EMPLOYEES PAID MORE THAN THE GOVERNOR		
2011	\$110,734.00	\$915,636.80	300		
2012	\$115,348.00	\$1,170,499.20	261		
2013	\$117,000.00	\$1,086,009.60	247		
2014	\$119,000.00	\$1,000,001.60	232		
2015	\$120,785.00	\$751,545.60	302		
2016	\$122,597.00	\$800,009.60	332		
2017	\$124,436.00	\$1,100,008.00	338		
2018	\$126,302.00	\$1,350,003.20	384		
2019	\$138,302.00	\$1,450,009.60	262		
2020	\$138,302.00	\$1,550,016.00	356		

In the Legislative Handbook for years prior to 2016, the historical table in Exhibit E showed data based on the first working day in January. In 2016, the table in Exhibit E was changed to reflect data on the date each Legislative Handbook was generated.

State Controller's Office State of Idaho 10 Year Employee Pay Range Historical Report - Information as of Beginning of Calendar Year



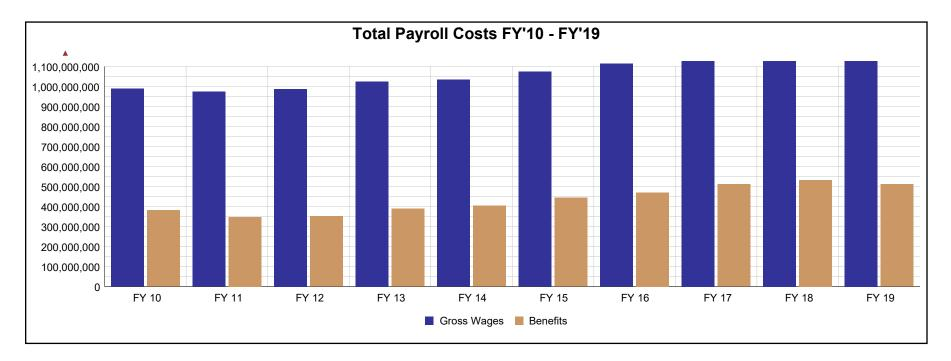
	2011	2012	2013	2014	2015	2016	2017	2018	2019	2020
Under 20,000	5,000	5,282	5,215	5,478	5,004	4,703	4,717	4,893	4,487	4,427
20,000 to 29,999	4,215	4,170	3,733	3,708	3,701	3,167	2,920	2,374	1,984	1,639
30,000 to 39,999	5,120	5,230	5,466	5,386	5,361	5,480	5,257	5,217	4,750	4,305
40,000 to 49,999	4,302	4,262	4,346	4,340	4,453	4,429	4,581	4,519	4,660	4,844
50,000 to 59,999	2,675	2,589	2,712	2,795	2,993	3,294	3,538	3,640	3,860	4,086
60,000 to 69,999	1,456	1,494	1,597	1,703	1,761	1,912	2,070	2,245	2,475	2,700
70,000 & above	2,079	2,130	2,432	2,498	2,597	2,948	3,268	3,770	4,199	4,576

Employee Count by Pay Range

EXHIBIT F PAGE 1

State Controller's Office State of Idaho Summary of Statewide Payroll Costs FY'10 - FY'19

Fiscal Year	GROSS Wages	FICA Taxes	Retirement	Workers Comp	Unemployment Insurance	DHR Fees	Health/Dental Insurance	Life Insurance	Total
FY 2010	988,207,965	71,685,971	110,409,435	9,800,482	2,609,827	1,720,938	176,538,013	8,782,389	1,369,755,020
FY 2011	973,137,408	70,826,247	108,832,159	9,968,164	4,963,887	1,680,862	143,137,801	8,097,670	1,320,644,197
FY 2012	987,711,624	71,831,725	110,331,710	10,088,870	5,030,308	1,696,720	143,619,464	8,124,846	1,338,435,268
FY 2013	1,024,943,929	74,252,475	112,665,345	10,858,476	4,586,301	1,746,155	175,904,672	8,280,352	1,413,237,705
FY 2014	1,033,123,164	74,939,874	117,482,950	11,932,292	3,074,935	1,742,729	189,121,111	6,282,986	1,437,700,042
FY 2015	1,073,909,092	77,715,309	125,640,074	11,501,569	1,619,511	1,803,612	218,512,656	6,464,993	1,517,166,816
FY 2016	1,112,873,101	80,556,826	130,579,363	12,962,434	1,564,250	1,861,334	235,726,947	6,736,958	1,582,861,214
FY 2017	1,199,873,598	86,859,973	140,628,421	13,951,482	1,748,013	2,007,306	259,465,509	7,150,584	1,711,684,886
FY 2018	1,216,052,185	87,951,048	142,782,716	14,226,803	1,749,581	2,057,865	276,120,910	7,444,071	1,748,385,178
FY 2019	1,263,000,172	91,629,008	148,484,727	13,741,525	1,555,560	2,131,050	245,880,170	8,161,542	1,774,583,754



NOTE: Information on this report includes universities and is updated only at Fiscal Year End.